Image © Disney/Pixar

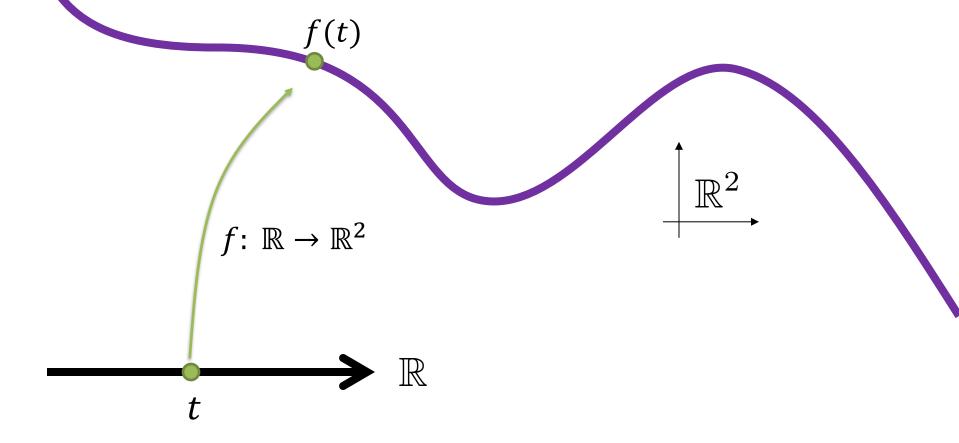
### IFT 6113 CURVES



### Mikhail Bessmeltsev



Curve = function?

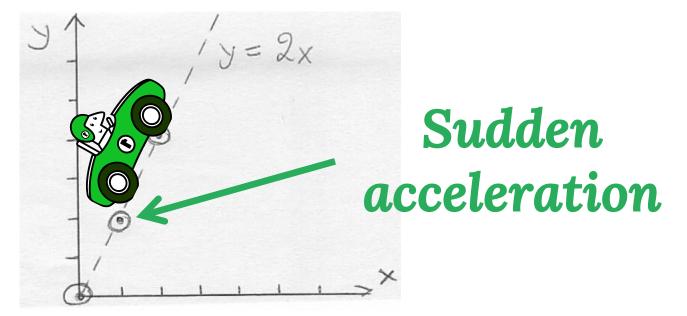


### SUBTLETY

## $\gamma(t) = (0,0)$

Not all functions are curves!

### **DIFFERENT FROM CALCULUS**



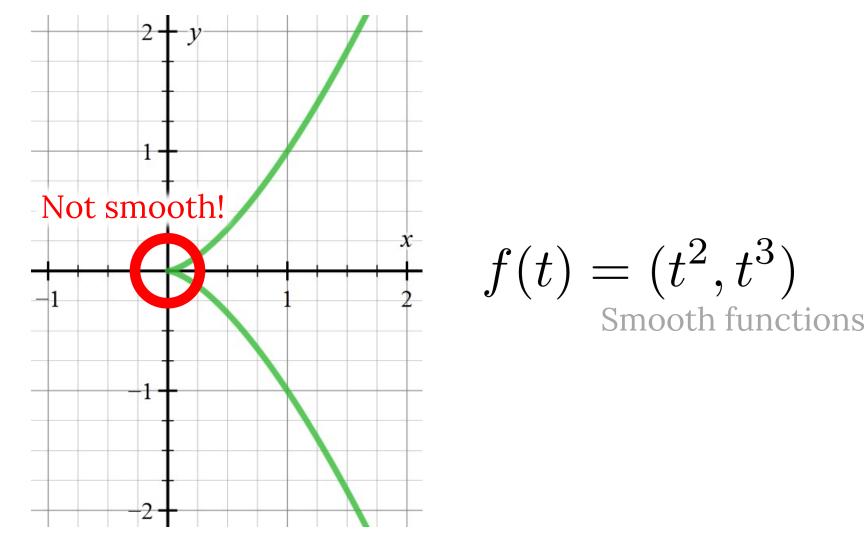
#### Same curves?

$$f_1(t) = (t, 2t)$$
  

$$f_2(t) = \begin{cases} (t, 2t) & t \le 1\\ (2(t - \frac{1}{2}), 4(t - \frac{1}{2}) & t > 1 \end{cases}$$

http://sd271.k12.id.us/lchs/faculty/sjacobson/ibphysics/compendium/12\_files/image003

### GRAPHS OF SMOOTH FUNCTIONS




### **GEOMETRY OF A CURVE**

### A curve is a set of points with certain properties.


It is not a function.

### **GEOMETRIC DEFINITION**



Set of points that locally looks like a line.


### **GEOMETRIC DEFINITION**



**Too restrictive?** 

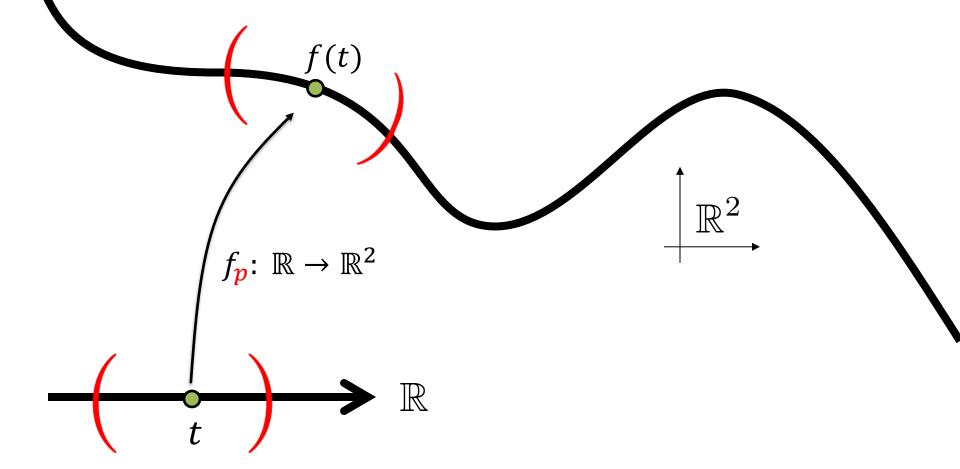


Curve = function?




### **DEFINING "CURVE"**

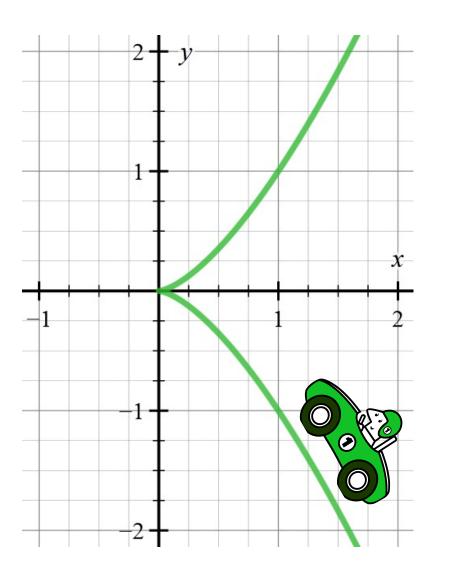
Curve = function?



### **PARAMETERIZED CURVE**



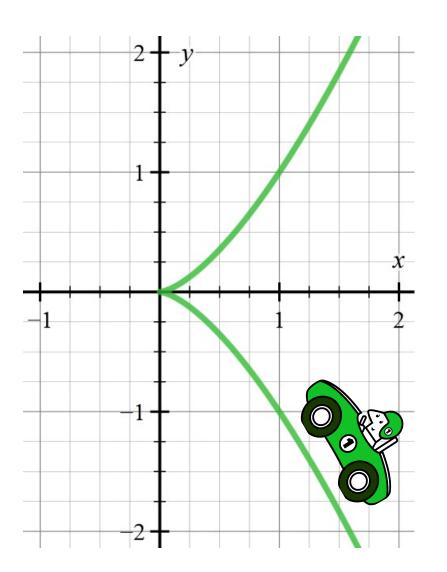
### WHAT WAS THE PROBLEM HERE?



#### $f(t) = (t^2, t^3)$ Smooth functions

http://en.wikipedia.org/wiki/Singular\_point\_of\_a\_curve

### FIXING



#### $f'(t) \neq 0$ Non-zero velocity!

### **DEPENDENCE OF VELOCITY**

# $ilde{\gamma}(s) := \gamma(\phi(s))$

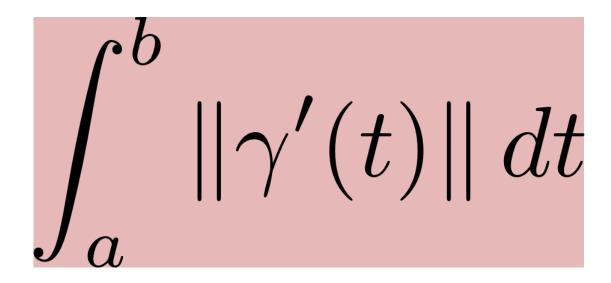
**On the board:** Effect on velocity and acceleration.

### **CHANGE OF PARAMETER**

### Geometric measurements should be invariant to changes of parameter.



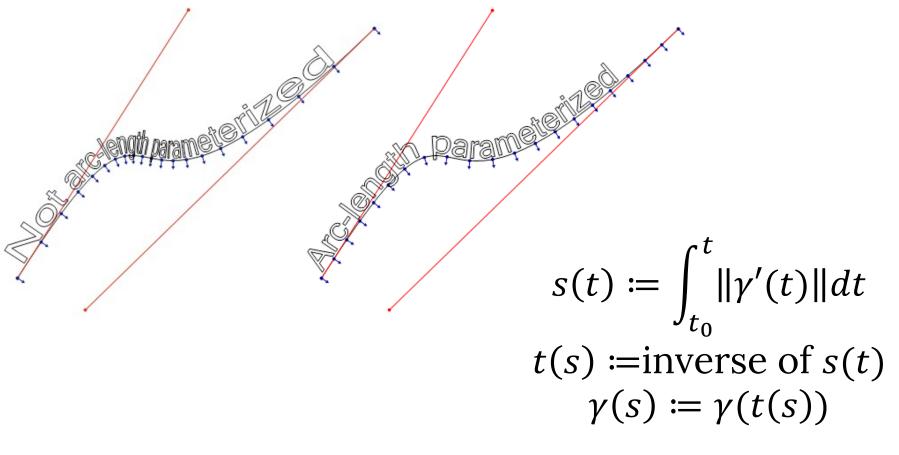
### **ARC LENGTH**



**On the board:** Independence of parameter

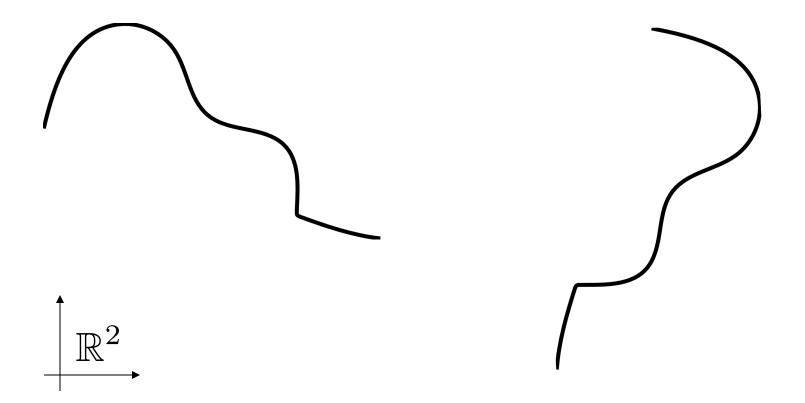
### PARAMETERIZATION BY ARC LENGTH

http://www.planetclegg.com/projects/WarpingTextToSplines.html



Constant-speed parameterization

### **SAME CURVE?**



**MOVING FRAME IN 2D**  
Tangent 
$$\tau(s) \coloneqq \gamma'(s)$$
  
 $||\gamma'(s)||=1$   
Normal  
 $n(s) \coloneqq Rot \left(\frac{\pi}{2}\right) \tau(s) = \begin{pmatrix} 0 & -1 \\ 1 & 0 \end{pmatrix} \tau(s)$ 

https://en.wikipedia.org/wiki/Frenet%E2%80%93Serret\_formulas

### PHILOSOPHICAL POINT

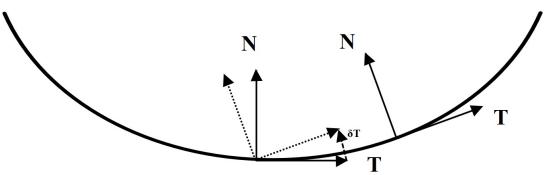
# Differential geometry "should" be coordinate-invariant.

Referring to **x** and **y** is a hack! (but sometimes convenient...)

### **FRENET-SERRET FORMULAS**

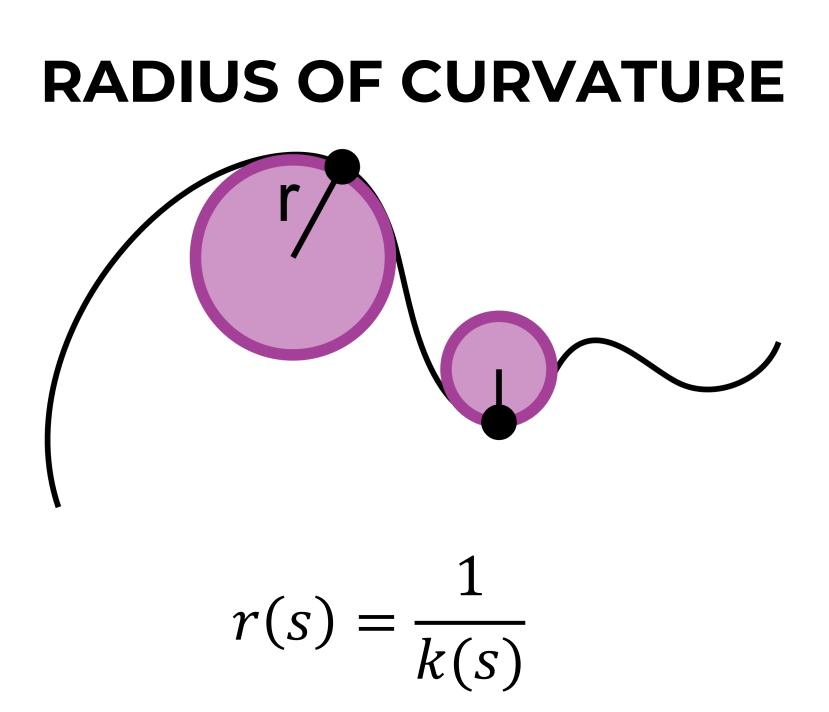
On the board:

$$\frac{d}{ds} \begin{pmatrix} T(s) \\ N(s) \end{pmatrix} := \begin{pmatrix} 0 & k(s) \\ -k(s) & 0 \end{pmatrix} \begin{pmatrix} T(s) \\ N(s) \end{pmatrix}$$



https://en.wikipedia.org/wiki/Frenet%E2%80%93Serret\_formulas

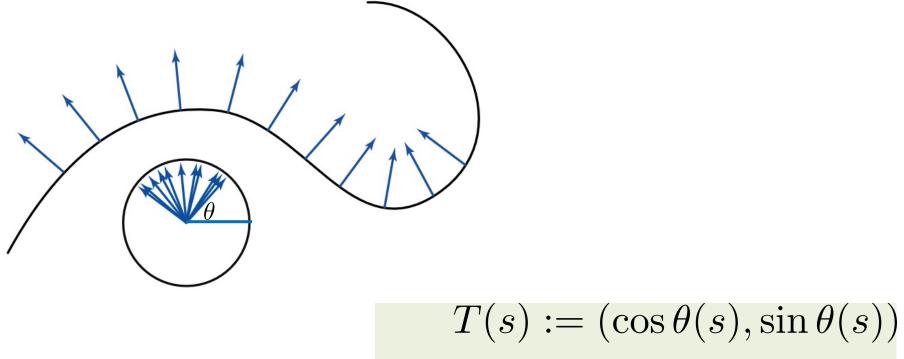
Use coordinates **from** the curve to express its shape!



Fundamental theorem of the local theory of plane curves:

### k(s) characterizes a planar curve up to rigid motion.

### **IDEA OF PROOF**



$$\Rightarrow k(s) := \theta'(s)$$

Image from DDG course notes by E. Grinspun

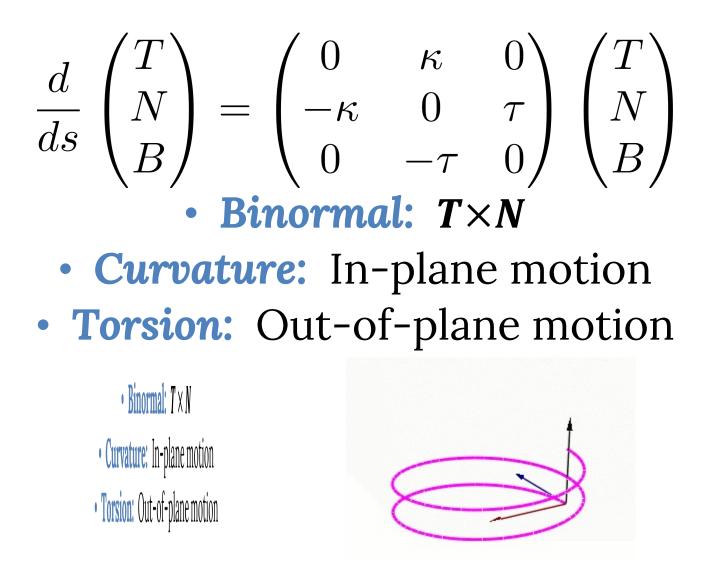
### Provides intuition for curvature

### **FRENET FRAME:** CURVES IN $\mathbb{R}^3$

Binormal: T×N
Curvature: In-plane motion
Torsion: Out-of-plane motion



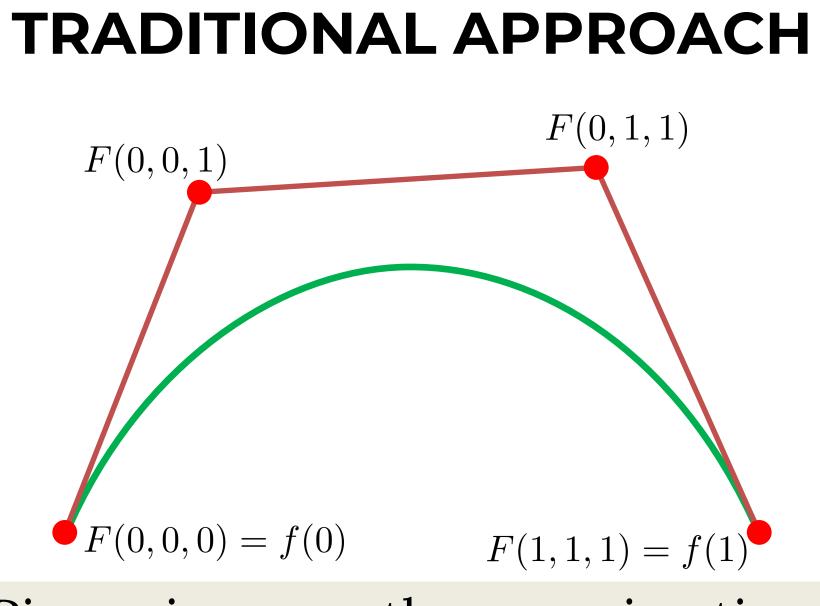
### **FRENET FRAME:** CURVES IN $\mathbb{R}^3$



Fundamental theorem of the local theory of space curves:

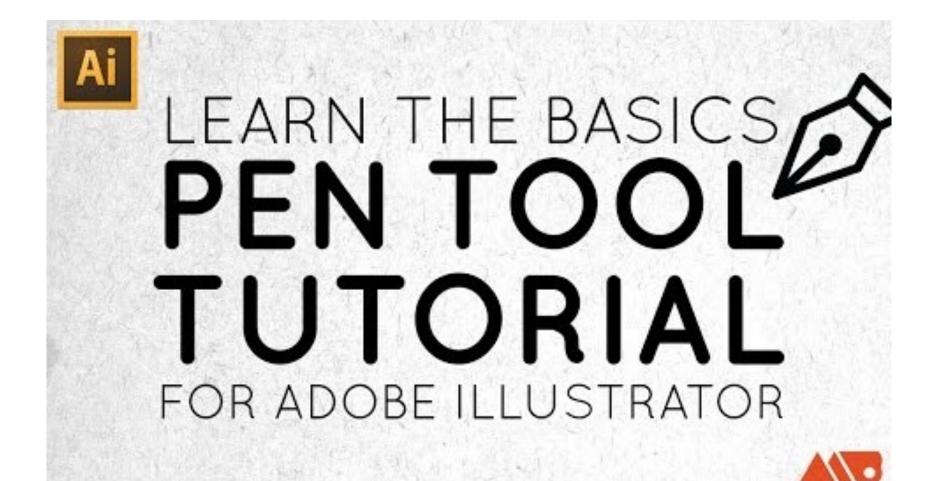
Curvature and torsion characterize a 3D curve up to rigid motion.

## Representing curves digitally



### Piecewise smooth approximations

### **MODELING CURVES**



### NOT THE ONLY MODELING TOOL

#### κ-Curves: Interpolation at Local Maximum Curvature

ZHIPEI YAN, Texas A&M University STEPHEN SCHILLER, Adobe Research GREGG WILENSKY, Adobe NATHAN CARR, Adobe Research SCOTT SCHAEFER, Texas A&M University




Fig. 1. Top row shows example shapes made from the control points below. In all cases, local maxima of curvature only appear at the control points, and the curves are  $G^2$  almost everywhere.

### QUESTION

# What is the arc length of a cubic Bézier curve?

$$\int_{a}^{b} \|\gamma'(t)\| \, dt$$

### QUESTION

# What is the arc length of a cubic Bézier curve?

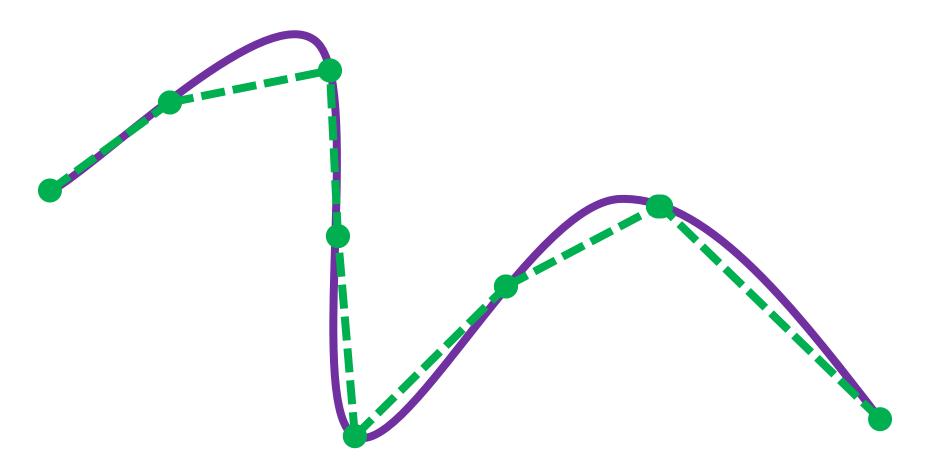
$$\int_{a}^{b} \|\gamma'(t)\| \, dt$$

Not known in closed form.

### ONLY APPROXIMATIONS ANYWAY

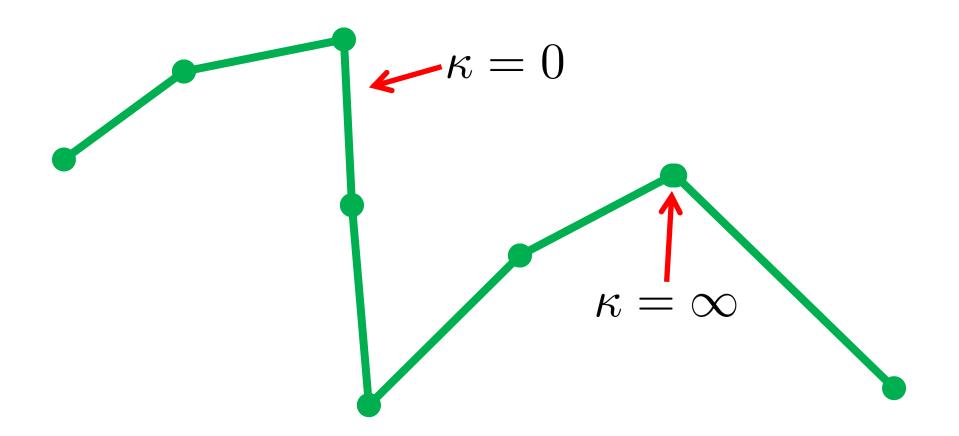
### $\{\text{B\'ezier curves}\} \subsetneq \{\gamma : \mathbb{R} \to \mathbb{R}^3\}$

### ANOTHER REASONABLE APPROXIMATION



Piecewise linear

### **BIG PROBLEM**



### **Boring differential structure**

#### FINITE DIFFERENCE APPROACH

$$f'(x) \approx \frac{1}{h} [f(x+h) - f(x)]$$

#### THEOREM: As $\Delta h \rightarrow 0$ , [insert statement].

#### **REALITY CHECK**

$$f'(x) \approx \frac{1}{h} [f(x+h) - f(x)]$$
THEOREN  $h > 0$  tatement].

#### **TWO KEY CONSIDERATIONS**

 Convergence to continuous theory

• Discrete behavior

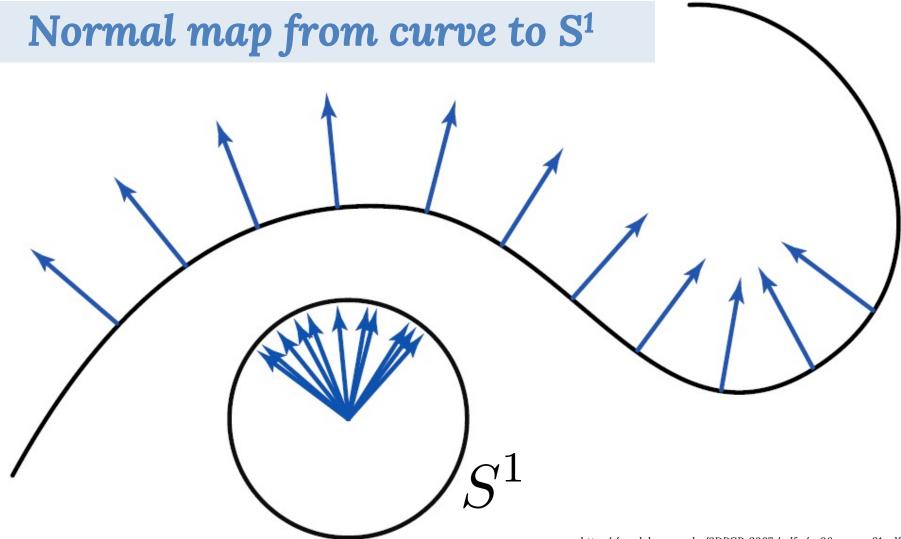
#### GOAL

# Examine discrete theories of differentiable curves.

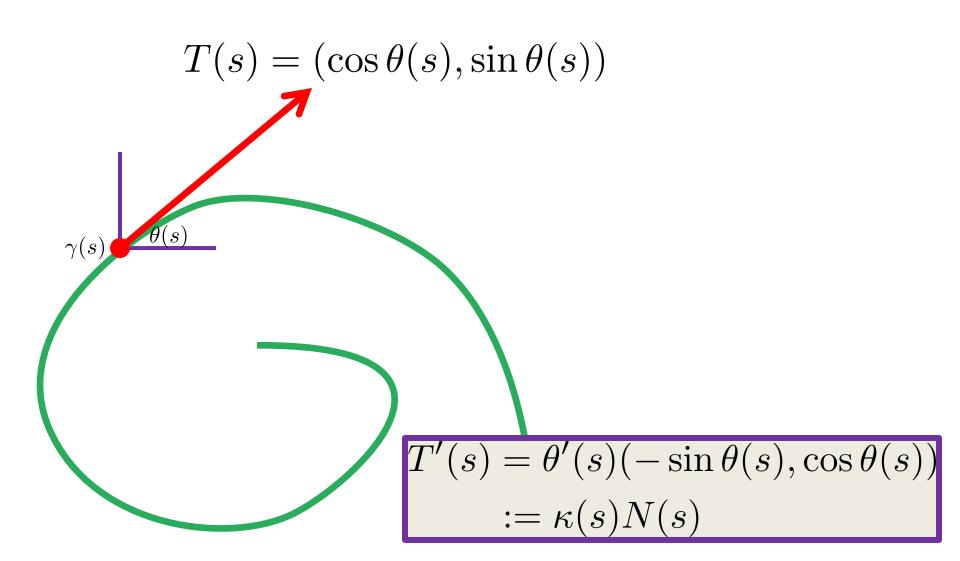
#### GOAL

# Examine discrete theor<u>ies</u> of differentiable curves.

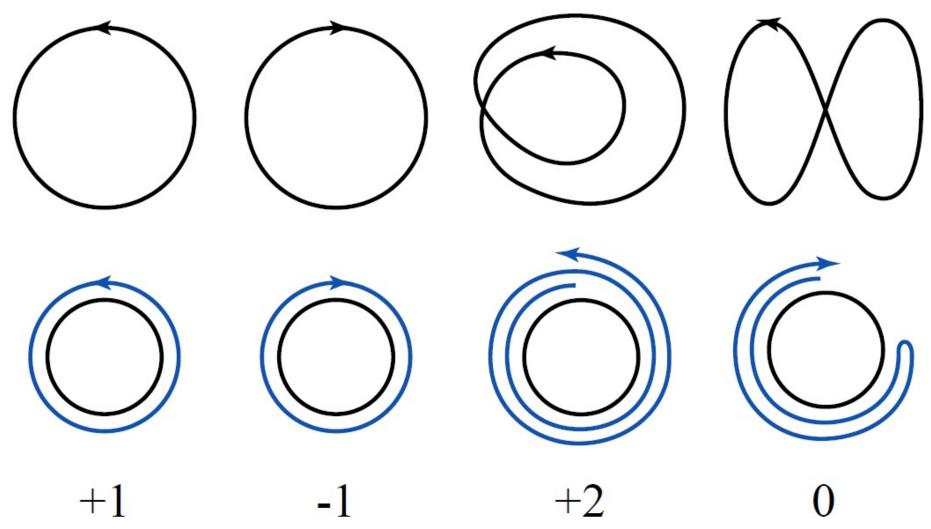
#### **GAUSS MAP**



#### SIGNED CURVATURE ON PLANE CURVES



#### **TURNING NUMBERS**



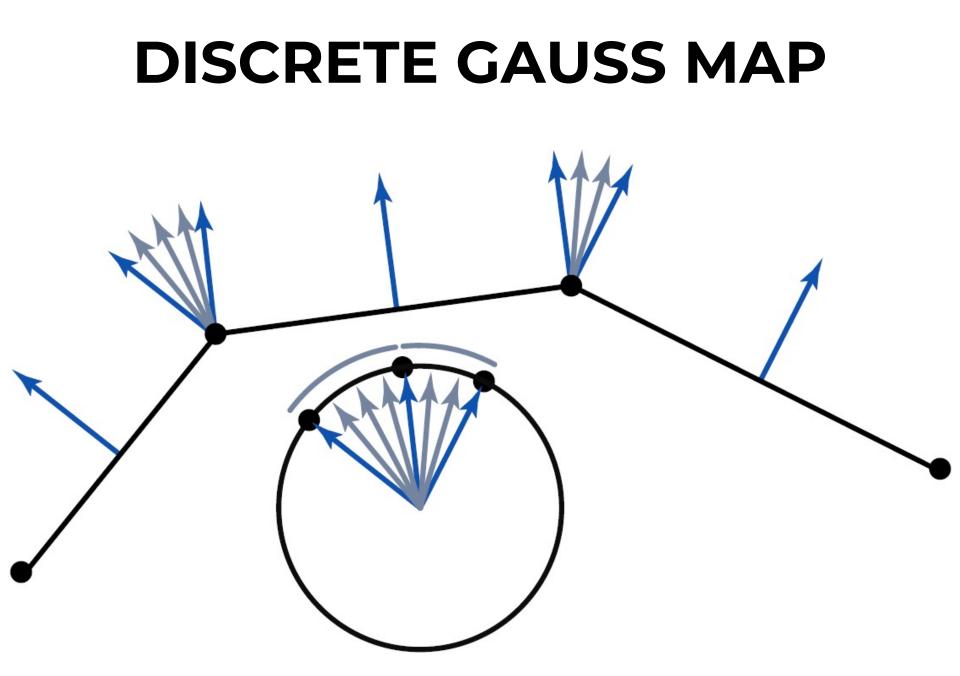
#### **RECOVERING THETA**

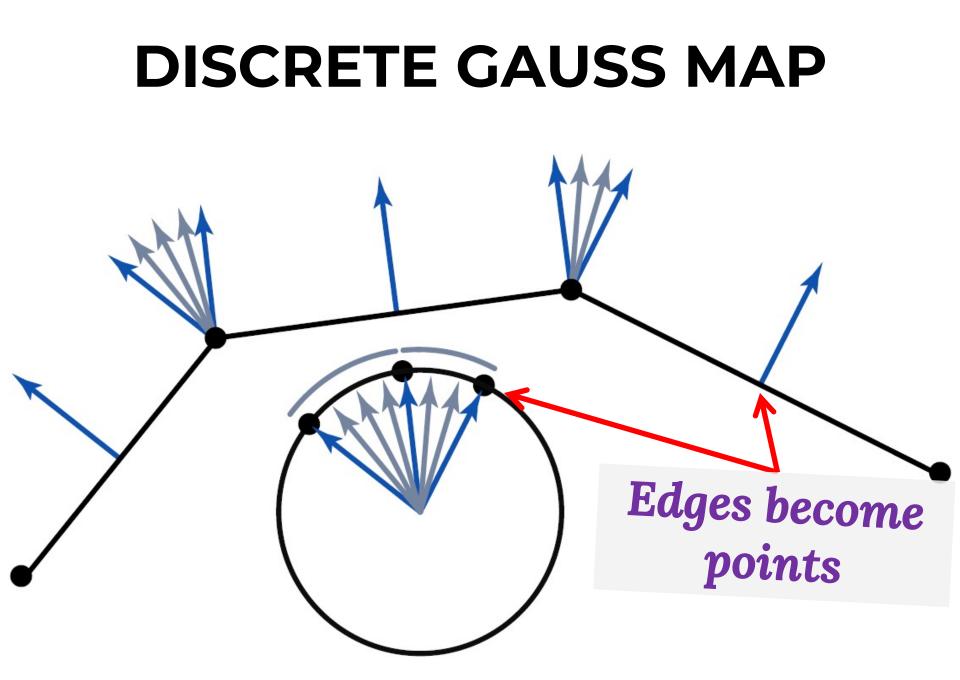
 $\theta'(s) = \kappa(s)$  $\Delta \theta = \int_{s_0}^{s_1} \kappa(s) \, ds$ 

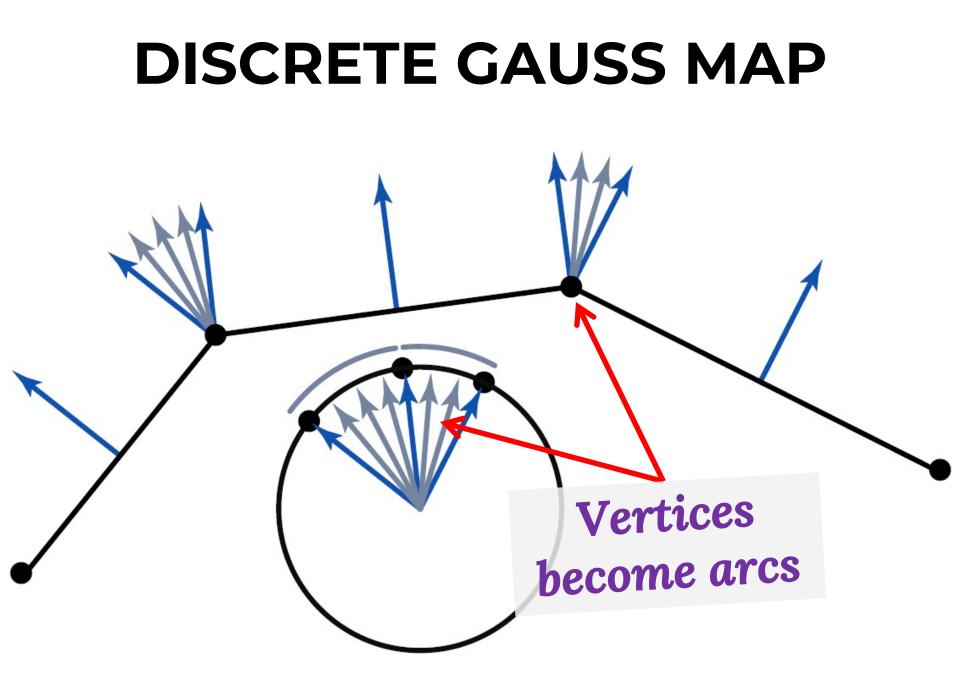
#### **TURNING NUMBER THEOREM**

 $\int \kappa(s) \, ds = 2\pi k$ 

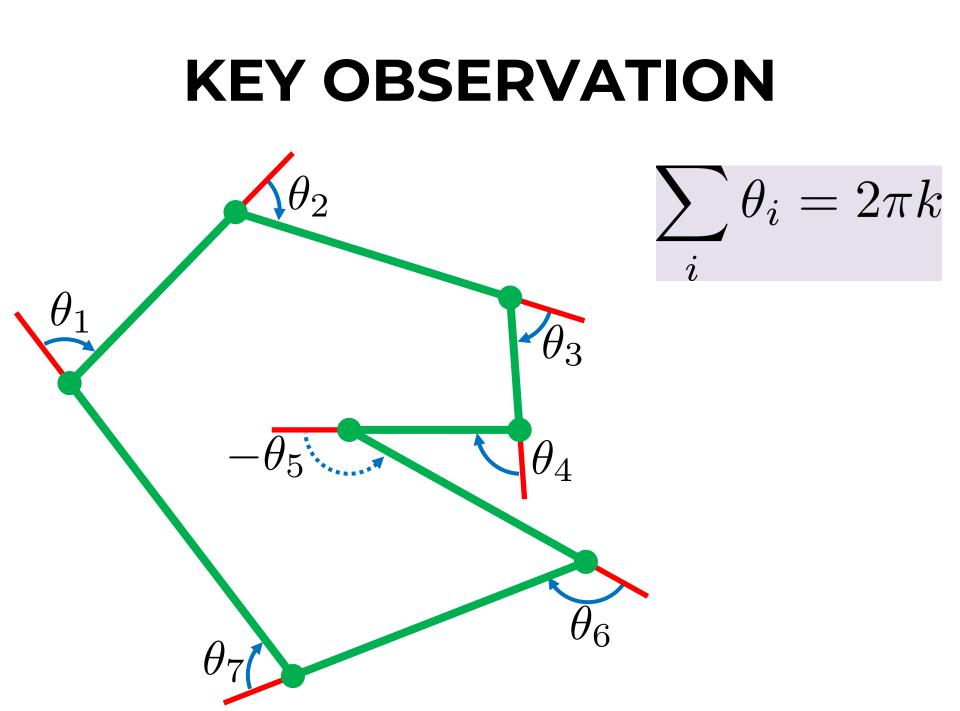
A "global" theorem!



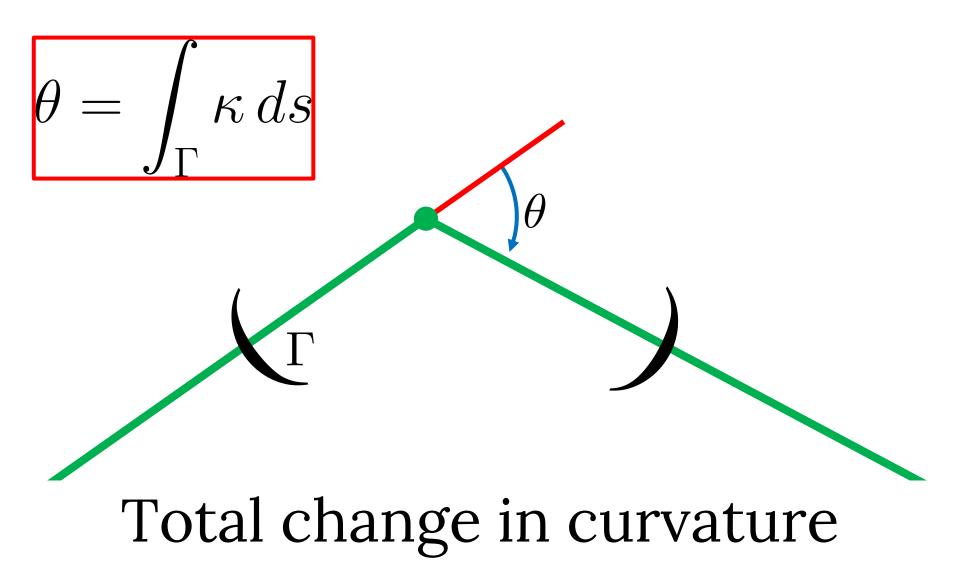


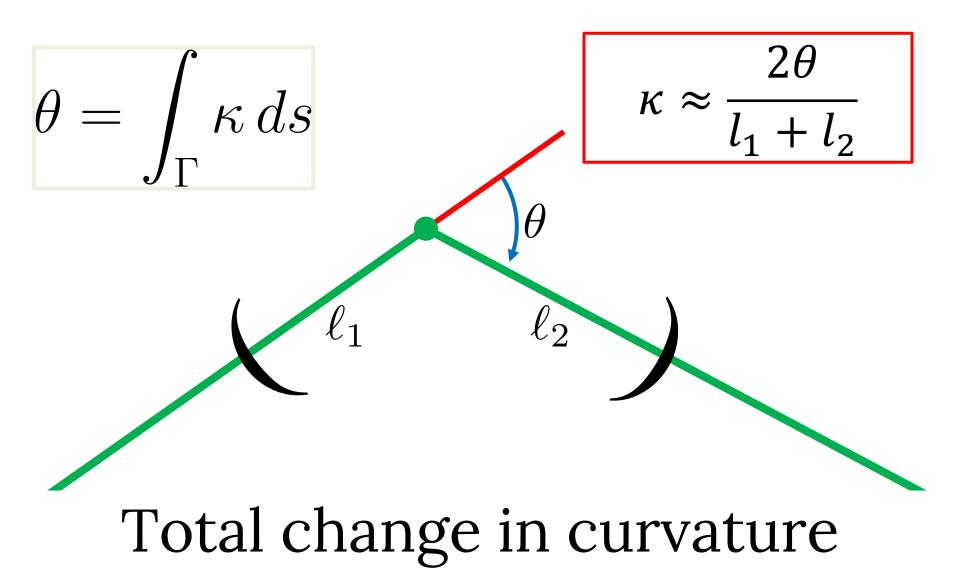


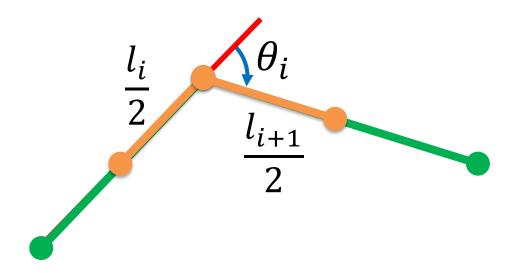
http://mesh.brown.edu/3DPGP-2007/pdfs/sg06-course01.pdf



Total change in curvature



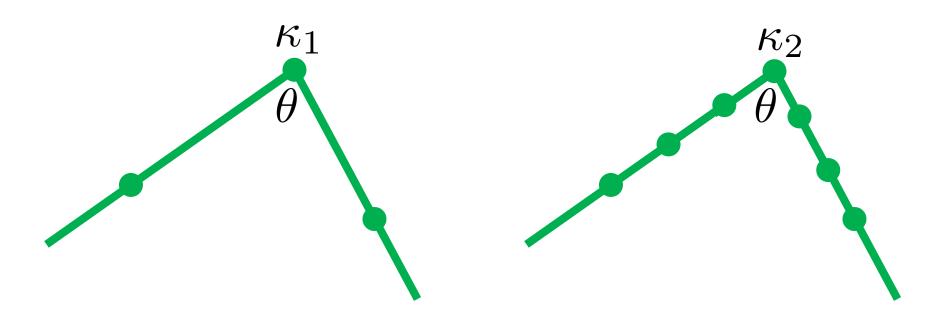




Continuous:  $k(s) = \theta'(s)$ Discrete **(finite difference):**  $k_i = \frac{\theta_i}{(l_i + l_{i+1})/2}$ 

#### **INTERESTING DISTINCTION**

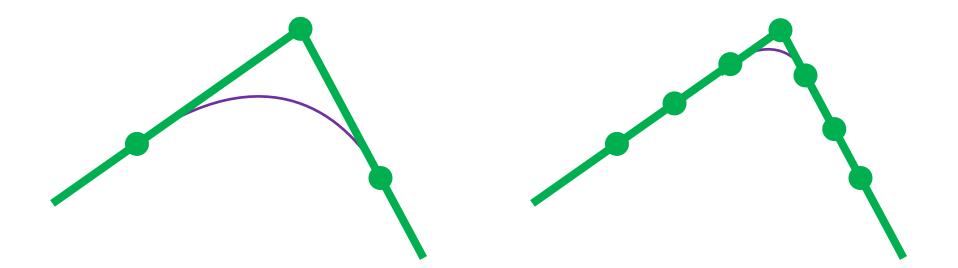
 $\kappa_1 \neq \kappa_2$ 



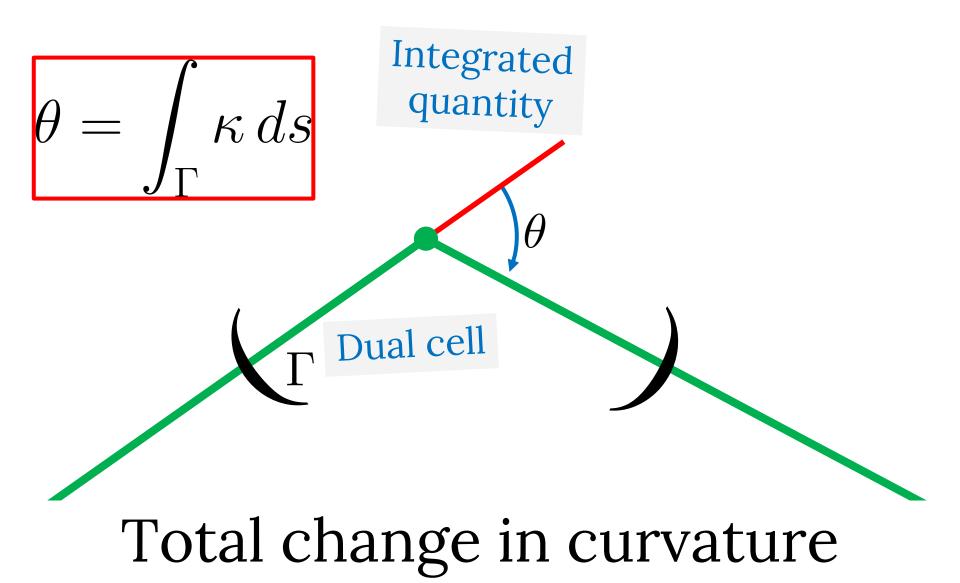
## Same integrated curvature

#### **INTERESTING DISTINCTION**

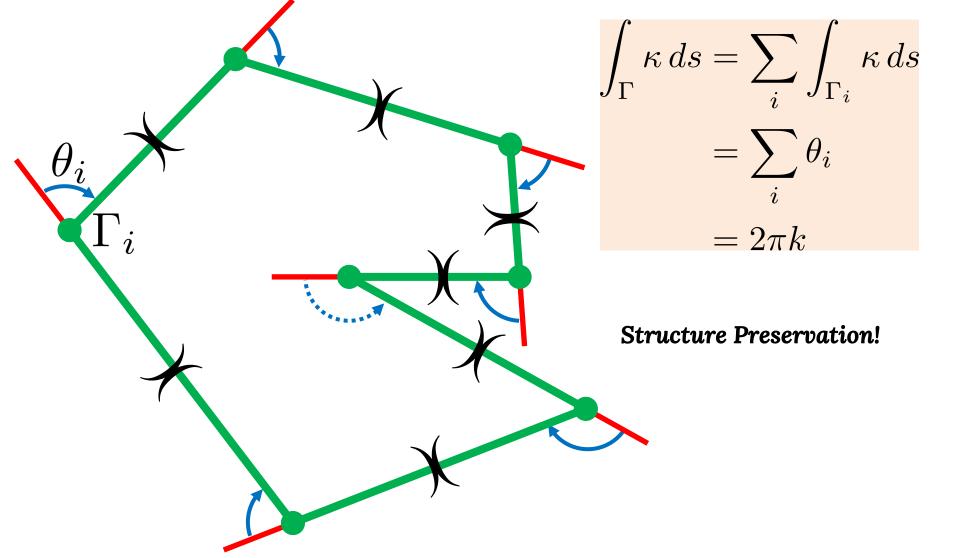
 $\kappa_1 \neq \kappa_2$ 



## Same integrated curvature



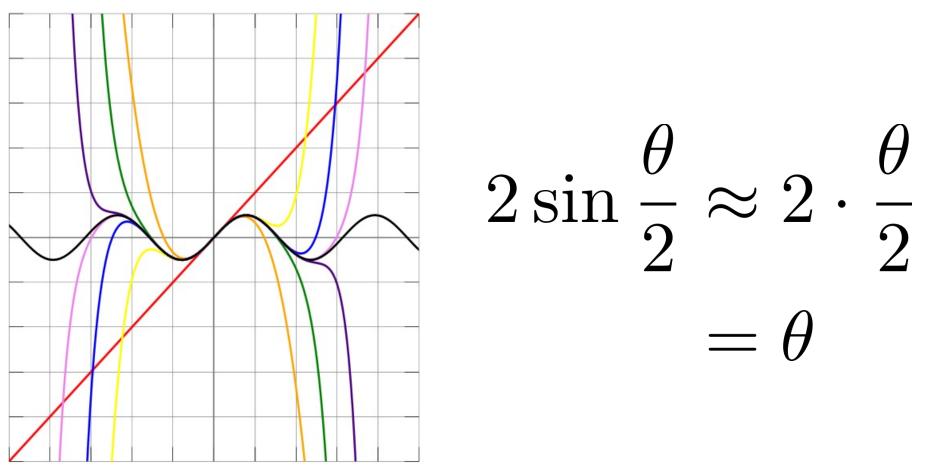
#### DISCRETE TURNING ANGLE THEOREM



#### **ANOTHER DISCRETIZATION**

 $\nabla L = 2N\sin\frac{\theta}{2}$ 

#### FOR SMALL $\theta$



http://en.wikipedia.org/wiki/Taylor\_series

Same behavior in the limit

# Does discrete curvature converge in limit?

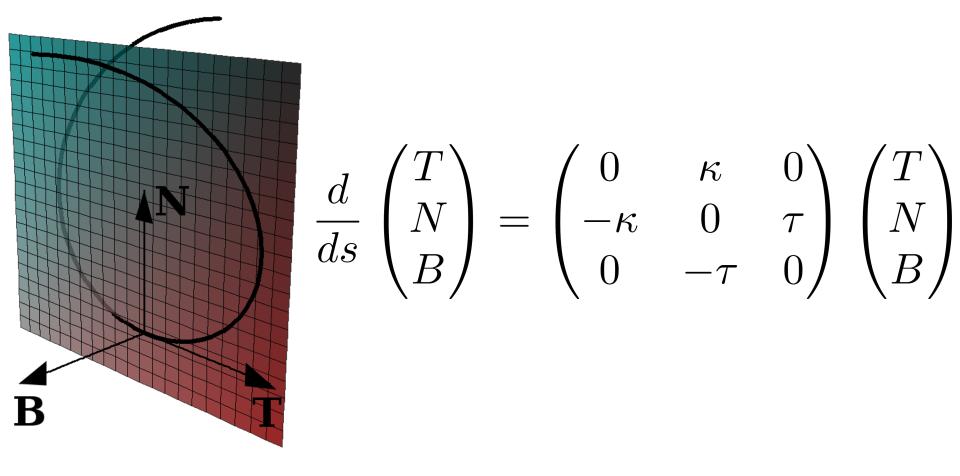
Yes!

"True2Form: 3D Curve Networks from 2D Sketches via Selective Regularization" by Baoxuan Xu, William Chang, Alla Sheffer, Adrien Bousseau, James McCrae, Karan Singh

#### ...workflow

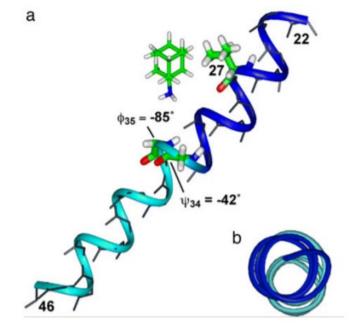
# Discretizing 3D curves

#### **FRENET FRAME**



#### **APPLICATION**



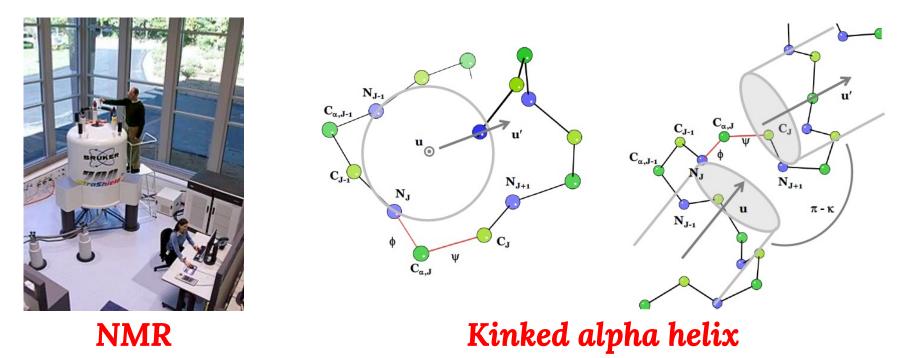


Kinked alpha helix

NMR scanner

Structure Determination of Membrane Proteins Using Discrete Frenet Frame and Solid State NMR Restraints Achuthan and Quine Discrete Mathematics and its Applications, ed. M. Sethumadhavan (2006)

#### **APPLICATION**



scanner

Structure Determination of Membrane Proteins Using Discrete Frenet Frame and Solid State NMR Restraints Achuthan and Quine Discrete Mathematics and its Applications, ed. M. Sethumadhavan (2006)

#### **POTENTIAL DISCRETIZATION**

$$T_{j} = \frac{p_{j+1} - p_{j}}{\|p_{j+1} - p_{j}\|}$$
$$B_{j} = t_{j-1} \times t_{j}$$
$$N_{j} = b_{j} \times t_{j}$$
**Discrete Frenet frame**

 $T_k = R(B_k, \theta_k)T_{k-1}$  $B_{k+1} = R(T_k, \phi_k)B_k$ "Bond and torsion angles" (derivatives converge to  $\kappa$ and  $\tau$ , resp.)

Discrete frame introduced in: **The resultant electric moment of complex molecules** Eyring, Physical Review, 39(4):746–748, 1932.

#### **TRANSFER MATRIX**

$$\begin{pmatrix} T_{i+1} \\ N_{i+1} \\ B_{i+1} \end{pmatrix} = R_{i+1,i} \begin{pmatrix} T_i \\ N_i \\ B_i \end{pmatrix}$$

#### <u>Discrete</u> construction that works for fractal curves and converges in continuum limit.

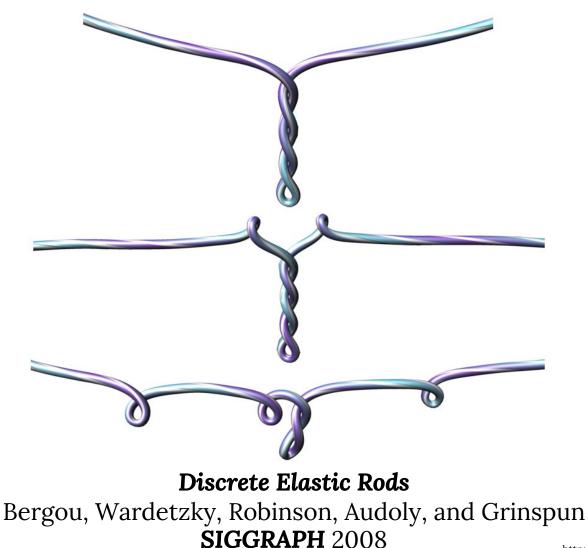
Discrete Frenet Frame, Inflection Point Solitons, and Curve Visualization with Applications to Folded Proteins Hu, Lundgren, and Niemi Physical Review E 83 (2011)

#### FRENET FRAME: ISSUE

 $\begin{aligned} \kappa &= 0? \\ \frac{d}{ds} \begin{pmatrix} T \\ N \\ B \end{pmatrix} &= \begin{pmatrix} 0 & \kappa & 0 \\ -\kappa & 0 & \tau \\ 0 & -\tau & 0 \end{pmatrix} \begin{pmatrix} T \\ N \\ B \end{pmatrix} \end{aligned}$ 


B

#### SEGMENTS NOT ALWAYS ENOUGH



http://www.cs.columbia.edu/cg/rods/

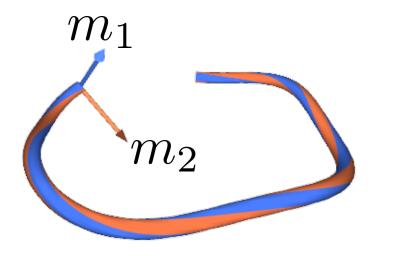
#### **SIMULATION GOAL**







#### **ADAPTED FRAMED CURVE**



## $\Gamma = \{\gamma(s); T, m_1, m_2\}$ Material frame

http://www.cs.columbia.edu/cg/rods/

Normal part encodes twist

# WHICH BASIS TO USE

## THERE IS MORE THAN ONE WAY TO FRAME A CURVE

### RICHARD L. BISHOP

The Frenet frame of a 3-times continuously differentiable (that is,  $C^3$ ) nondegenerate curve in euclidean space has long been the standard vehicle for analysing properties of the curve invariant under euclidean motions. For arbitrary moving frames, that is, orthonormal basis fields, we can express the derivatives of the frame with respect to the curve parameter in terms of the frame itself, and due to orthonormality the coefficient matrix is always skew-symmetric. Thus it generally has three nonzero entries. The Frenet frame gains part of its special significance from the fact that one of the three derivatives is always zero. Another feature of the Frenet frame is that it is *adapted* to the curve: the members are either tangent to or perpendicular to the curve. It is the purpose of this paper to show that there are other frames which have these same advantages and to compare them with the Frenet frame

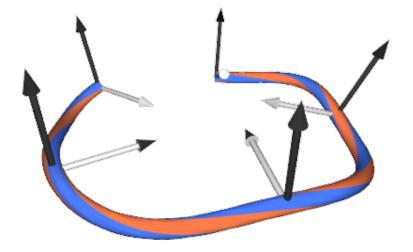
1. Relatively parallel fields. We say that a normal vector field M along a curve is relatively parallel if its derivative is tangential. Such a field turns only whatever amount is necessary for it to remain normal, so it is as close to being parallel as possible without losing normality. Since its derivative is perpendicular to it, a relatively parallel normal field has constant length. Such fields occur classically in the discussion of curves which are said to be parallel to the given curve. Indeed, if

# **BISHOP FRAME**

 $T' = \Omega \times T$  $u' = \Omega \times u$  $v' = \Omega \times v$ 

 $u' \cdot v \equiv 0$ 

No twist ("parallel transport")



http://www.cs.columbia.edu/cg/rods/

# **BISHOP FRAME**

# $T' = \Omega \times T$ $u' = \Omega \times u$ $v' = \Omega \times v$ $\Omega := \kappa B (\text{``curvature binormal''})$ $U' \cdot v \equiv 0$ $u' \cdot v \equiv 0$ $u' \cdot v \equiv 0$ No twist (``parallel transport'')

Darboux vector

http://www.cs.columbia.edu/cg/rods/

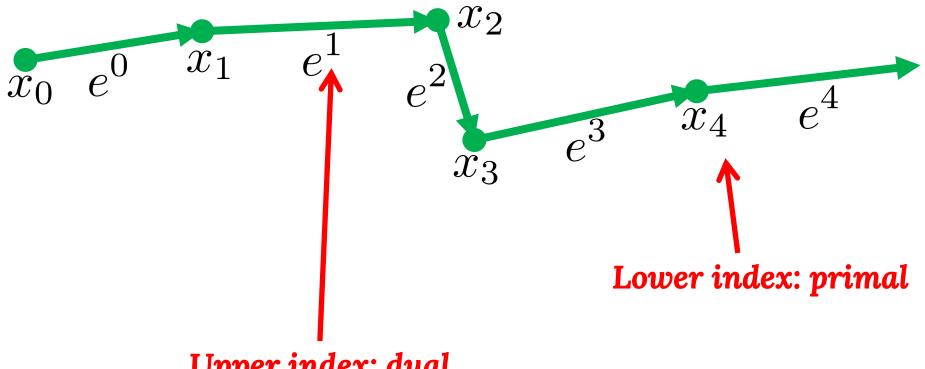
# CURVE-ANGLE REPRESENTATION

 $m_1 = u\cos\theta + v\sin\theta$  $m_2 = -u\sin\theta + v\cos\theta$ 

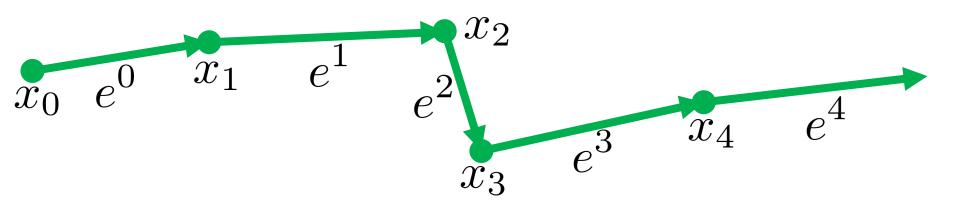
$$E_{\text{twist}}(\Gamma) := \frac{1}{2} \int_{\Gamma} \beta(\theta')^2 \, ds$$

Degrees of freedom for elastic energy:

- Shape of curve
- Twist angle  $\theta$




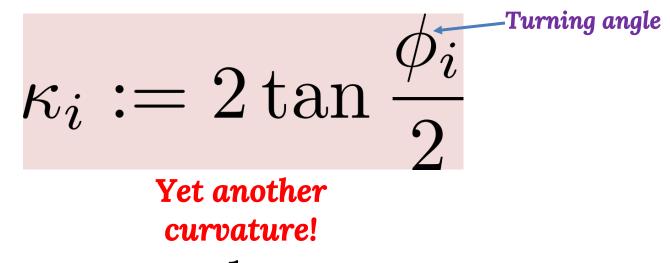
**Upper index: dual** 



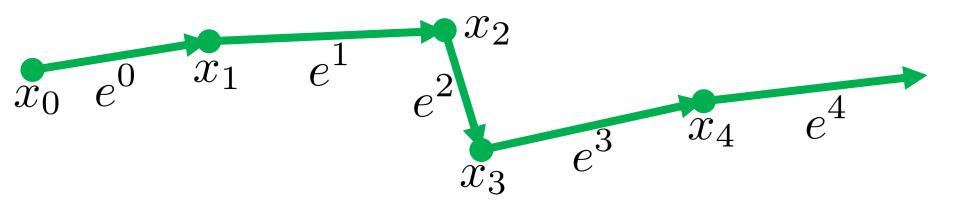
$$T^i := \frac{e^i}{\|e^i\|}$$

# Tangent unambiguous on edge





Integrated curvature



$$(\kappa B)_i := \frac{2e^{i-1} \times e^i}{\|e^{i-1}\| \|e^i\| + e^{i-1} \cdot e^i}$$

Orthogonal to osculating plane, norm  $\kappa_i$ 

Yet another curvature!

 $\kappa_i := 2 \tan$ 

# Darboux vector

# BENDING ENERGY $E_{\text{bend}}(\Gamma) := \frac{\alpha}{2} \sum_{i} \left( \frac{(\kappa B)_i}{\ell_i/2} \right)^2 \frac{\ell_i}{2}$ $= \alpha \sum_{i} \frac{\|(\kappa B)_i\|^2}{\ell_i}$ Can extend for natural bend

Convert to pointwise and integrate

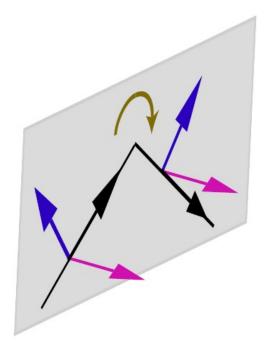
**DISCRETE PARALLEL**  
**TRANSPORT**  

$$P_i(T^{i-1}) = T^i$$
  
 $P_i(T^{i-1} \times T^i) = T^{i-1} \times T^i$ 

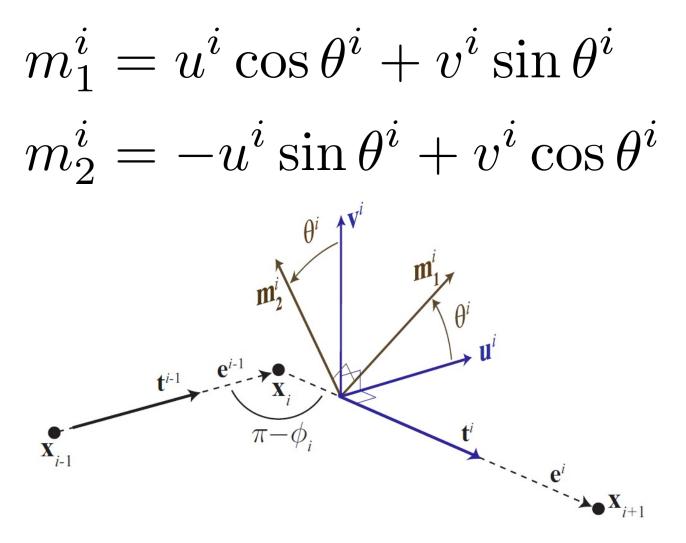
- Map tangent to tangent
- Preserve binormal
- Orthogonal

$$u^i = P_i(u^{i-1})$$

$$v^i = T^i \times u^i$$



# **DISCRETE MATERIAL FRAME**



# **DISCRETE TWISTING ENERGY**

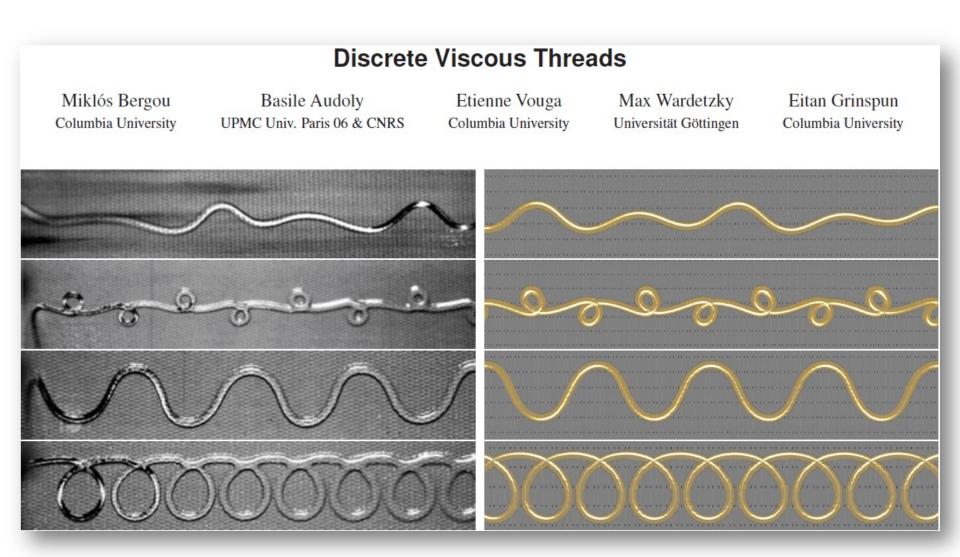
# $E_{\text{twist}}(\Gamma) := \beta \sum_{i} \frac{(\theta^{i} - \theta^{i-1})^{2}}{\ell_{i}}$

Note  $\theta_0$  can be arbitrary

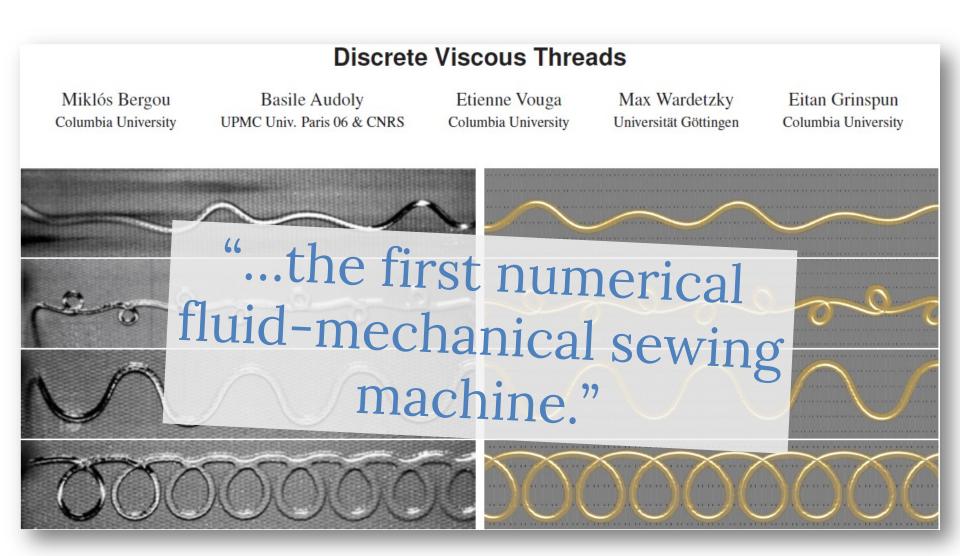
# SIMULATION

# \omit{physics} Worth reading!

# **EXTENSION AND SPEEDUP**



# **EXTENSION AND SPEEDUP**

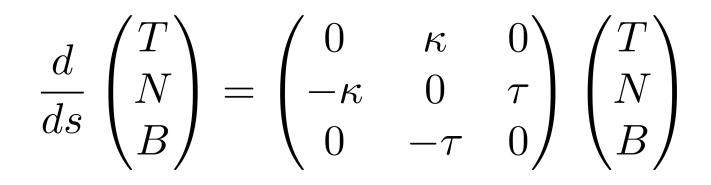


http://www.cs.columbia.edu/cg/threads/

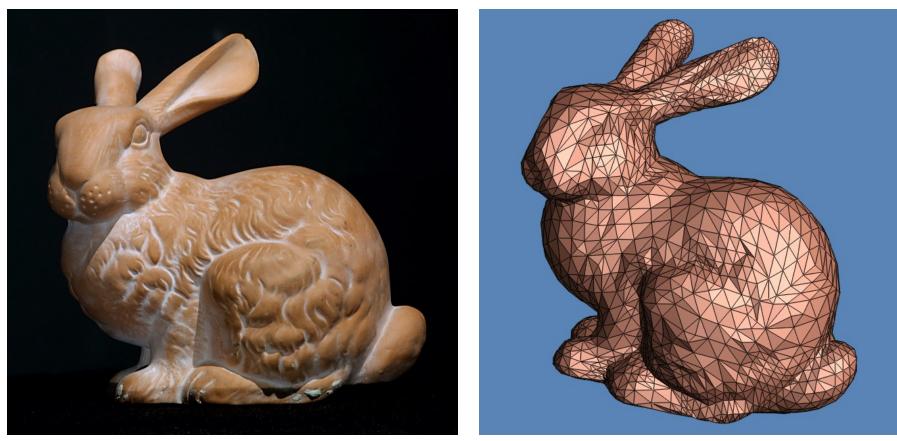
# Three different curvature discretizations

 $2\sin\frac{\theta}{2}$  $2 \tan \frac{\theta}{2}$ 

# Easy theoretical object, hard to use.



# NEXT



http://graphics.stanford.edu/data/3Dscanrep/stanford-bunny-cebal-ssh.jpg http://www.stat.washington.edu/wxs/images/BUNMID.gif

Surfaces