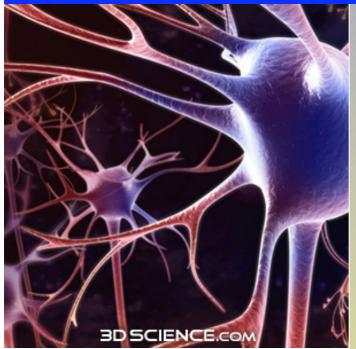
## IFT3395/6390 (Prof. Pascal Vincent)

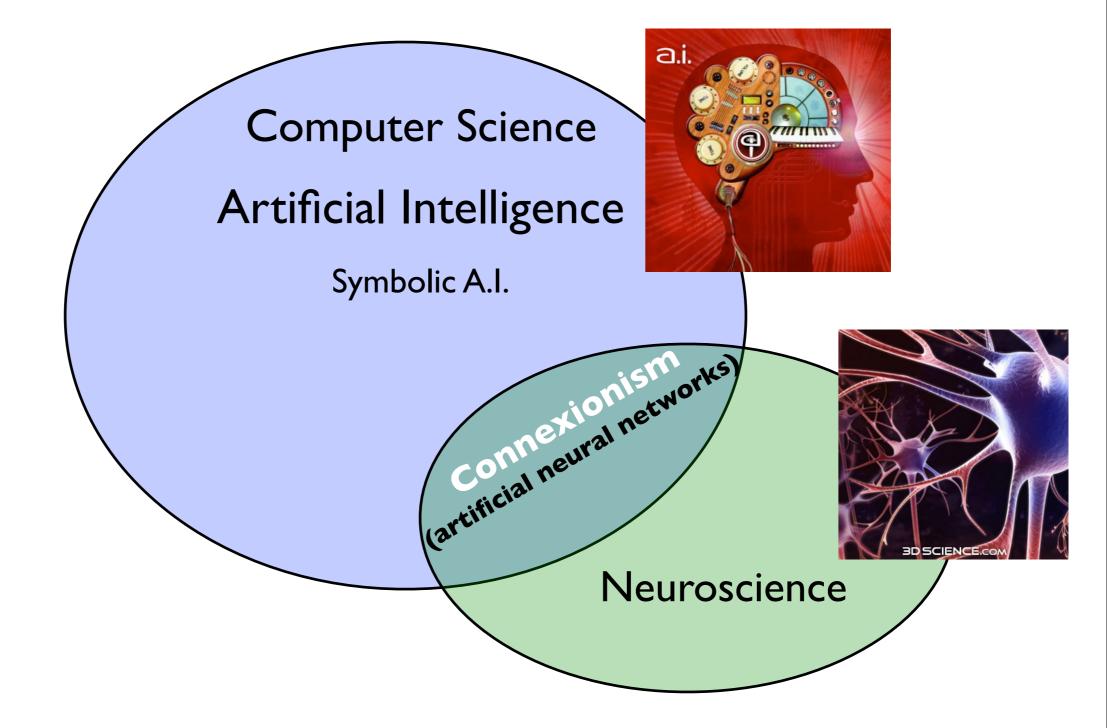


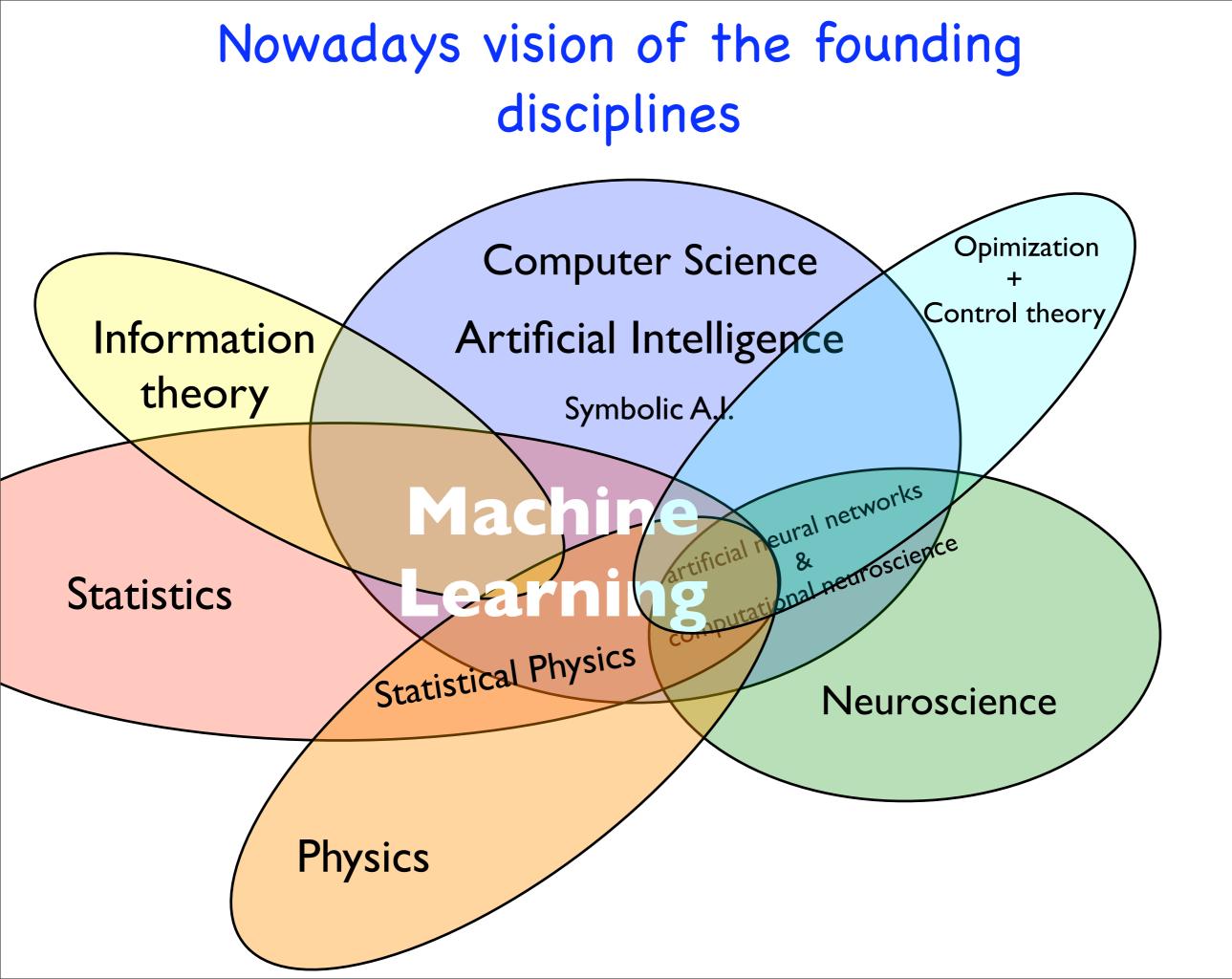
Machine Learning from linear regression to Neural Networks

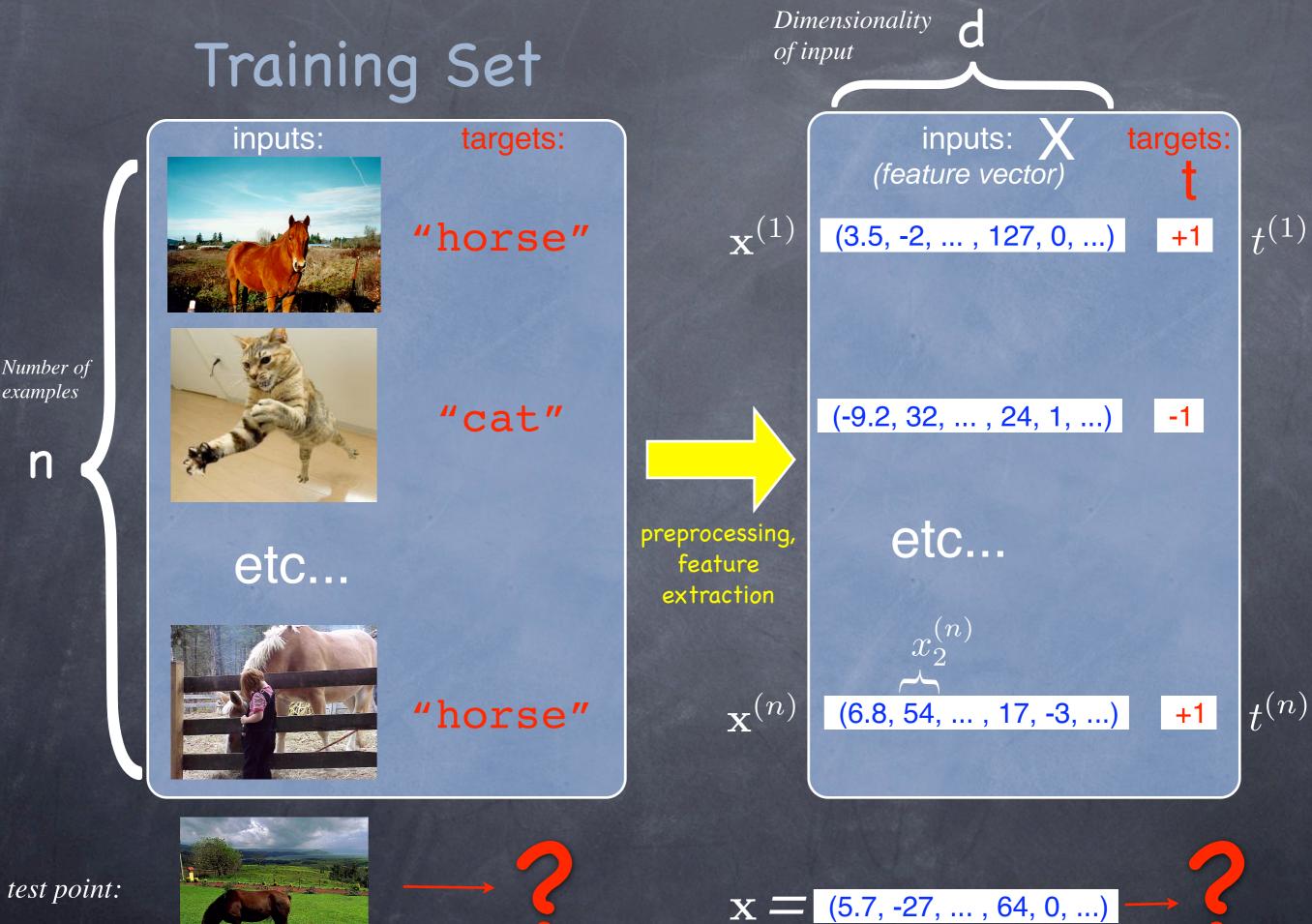
Introduce machine-learning and neural networks (terminology)

- Start with simple statistical models
- Feed Forward Neural Networks (specifically Multilayer Perceptrons)

### Historical perspective: back to 1957 (Rosenblatt, "Perceptron")







test point:



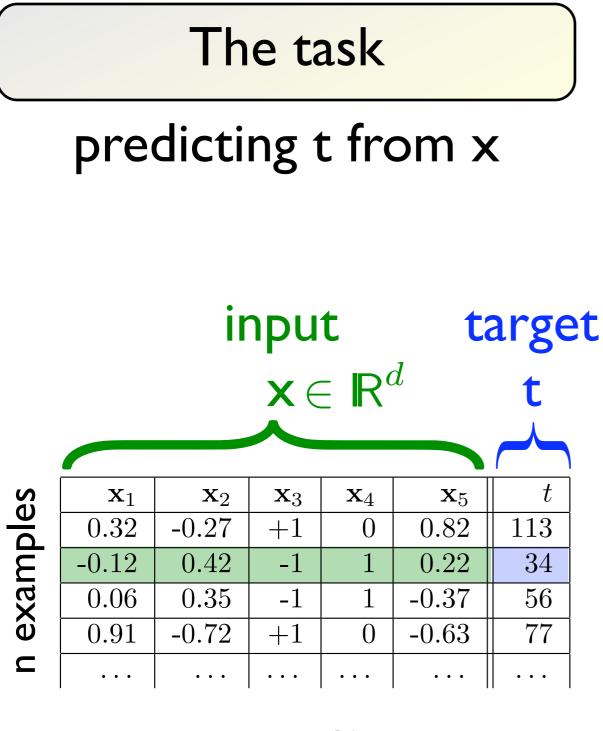
# Machine learning tasks

Supervised learning = predict target t from input x

- t represents a category or "class"
   classification (binary or multiclass)
- t is a real value
   regression

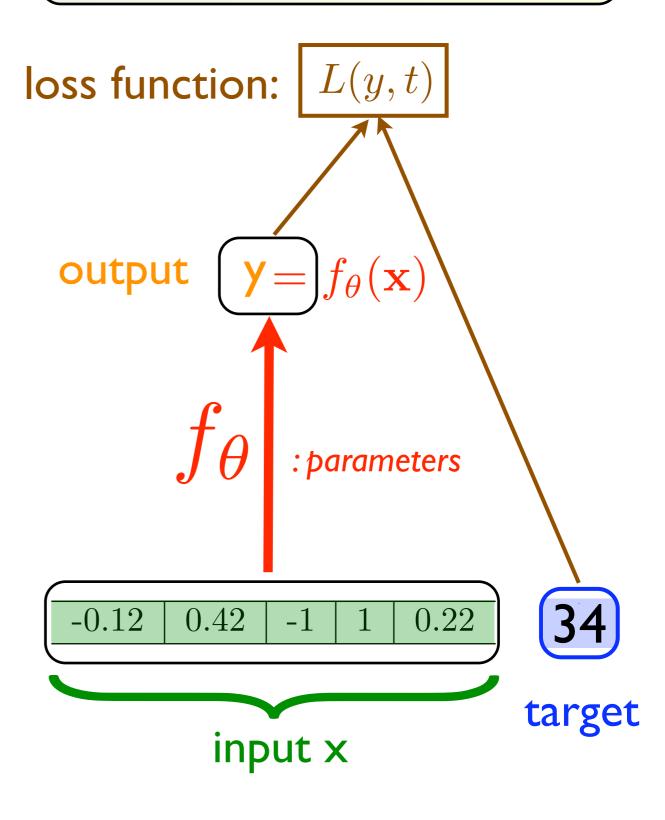
Unsupervised learning: no explicit target t

- model the distribution of x
   density estimation
- capture underlying structure in x
   dimensionality reduction, clustering, etc...



### Training Set $D_n$

Learning a parameterized function  $f_{\theta}$  that minimizes a loss.



# Empirical risk minimization

#### We need to specify:

- A form for parameterized function  $f_{\theta}$
- A specific loss function L(y, t)

### We then define the empirical risk as:

$$\hat{R}(f_{\theta}, D_n) = \sum_{i=1}^{n} L(f_{\theta}(\mathbf{x}^{(i)}), t^{(i)})$$
  
i.e. overall loss over the training set

Learning amounts to finding optimal parameters:

$$\theta^{\star} = \arg\min_{\theta} \hat{R}(f_{\theta}, D_n)$$

## Linear Regression A simple learning algorithm

#### We choose

A linear mapping:  $f_{\theta}(\mathbf{x}) = \langle \mathbf{w}, \mathbf{x} \rangle + b$  with parameters:  $\theta = \{\mathbf{w}, b\}, \mathbf{w} \in \mathbb{R}^{d}, b \in \mathbb{R}$ weight vector bias Squared error loss:  $L(y, t) = (y - t)^{2}$ 

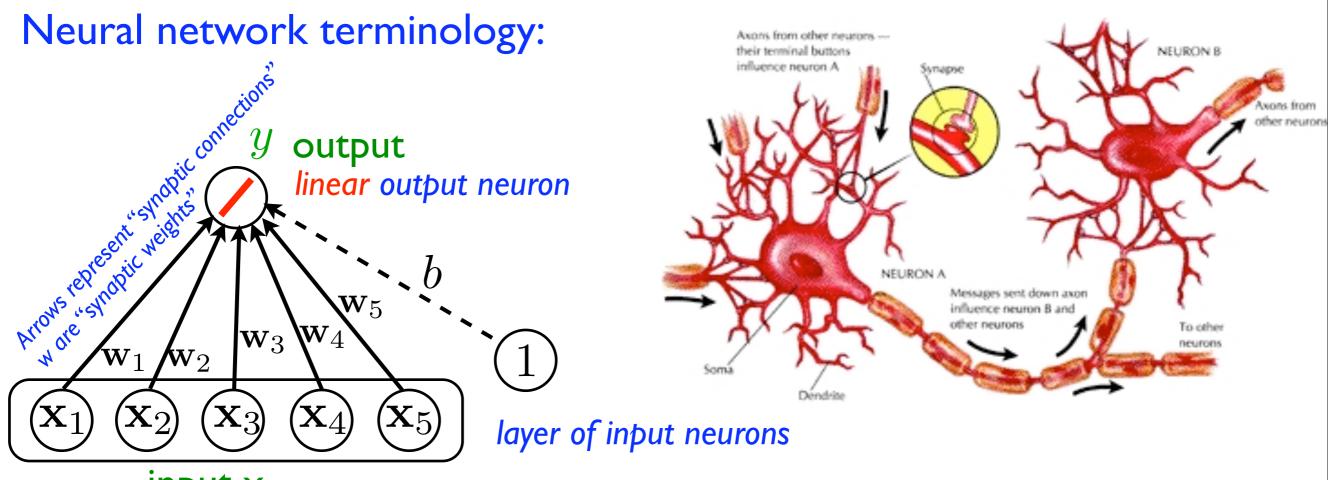
We search the parameters that minimize the overall loss over the training set  $\theta^{\star} = rgmin \hat{R}(f_{\theta}, D_n)_{\theta}$ 

Simple linear algebra yields an analytical solution.

## Linear Regression Neural network view

Inuitive understanding of the dot product: each component of x weighs differently on the response.

 $y = f_{\theta}(\mathbf{x}) = \mathbf{w}_1 \mathbf{x}_1 + \mathbf{w}_2 \mathbf{x}_2 + \ldots + \mathbf{w}_d \mathbf{x}_d + b$ 



input x



# Regularized empirical risk

It may be necessary to induce a preference for some values of the parameters over others to avoid "overfitting"

We can define the regularized empirical risk as:

$$\hat{R}_{\lambda}(f_{\theta}, D_{n}) = \left(\sum_{i=1}^{n} L(f_{\theta}(\mathbf{x}^{(i)}), t^{(i)})\right) + \underbrace{\lambda \Omega(\theta)}_{\text{regularization term}}$$
empirical risk

 $\Omega$  penalizes more or less certain parameter values  $\lambda \geq 0$  controls the amount of regularization

## **Ridge Regression** = Linear regression + L2 regularization

.1

### We penalize large weights:

$$\Omega(\theta) = \Omega(\mathbf{w}, b) = \|\mathbf{w}\|^2 = \sum_{j=1}^{a} \mathbf{w}_j^2$$

## In neural network terminology: "weight decay" penalty

Again, simple linear algebra yields an analytical solution.

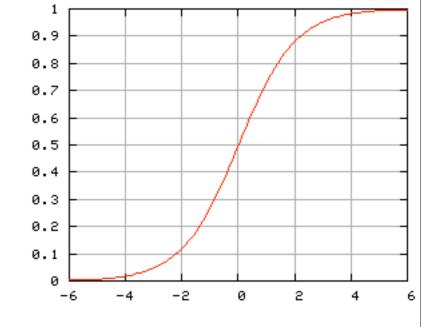
# Logistic Regression

If we have a binary classification task: $t \in \{0, 1\}$ We want to estimate conditional probability: $y \simeq P(t = 1 | \mathbf{x})$  $y \in [0, 1]$ 

#### We choose

#### A non-linear mapping:

 $f_{\theta}(\mathbf{x}) = f_{\mathbf{w},b}(\mathbf{x}) = \underset{\text{non-linearity}}{\text{logistic sigmoid}(\langle \mathbf{w}, \mathbf{x} \rangle + b)}$ 



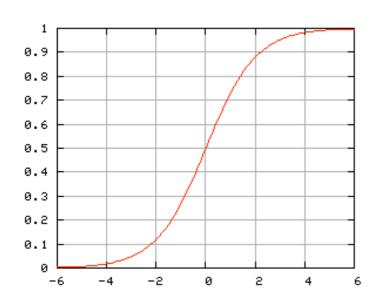
The *logistic sigmoid* is the inverse of the *logit* "link function" in the terminology of Geleralized Linear Models (GLMs).

#### **Cross-entropy loss:**

$$L(y,t) = t \ln(y) + (1-t) \ln(1-y)$$

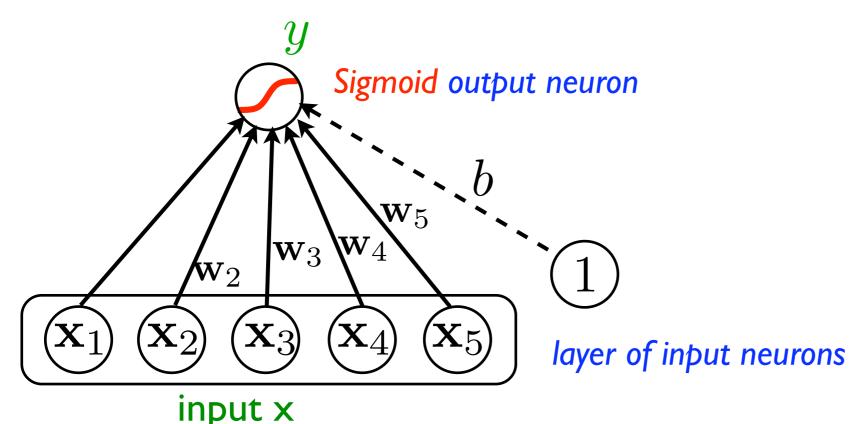
No analytical solution, but optimization is convex

## Logistic Regression Neural network view



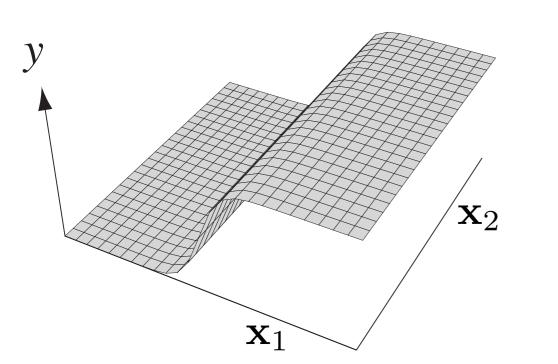
#### Sigmoid can be viewed as:

- "soft" differentiable alternative to the step function of original Perceptron (Rosenblatt 1957).
- simplified model of "firing rate" response in biological neurons.



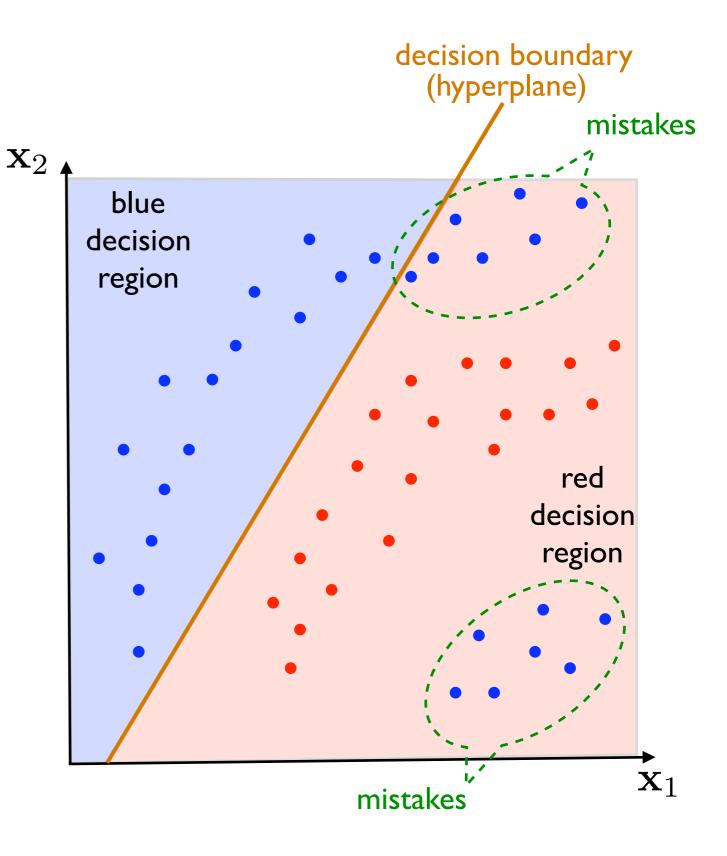


# Limitations of Logistic Regression



Only yields "linear" decision boundary: a hyperplane

inappropriate if classes not linearly separable (as on the figure)

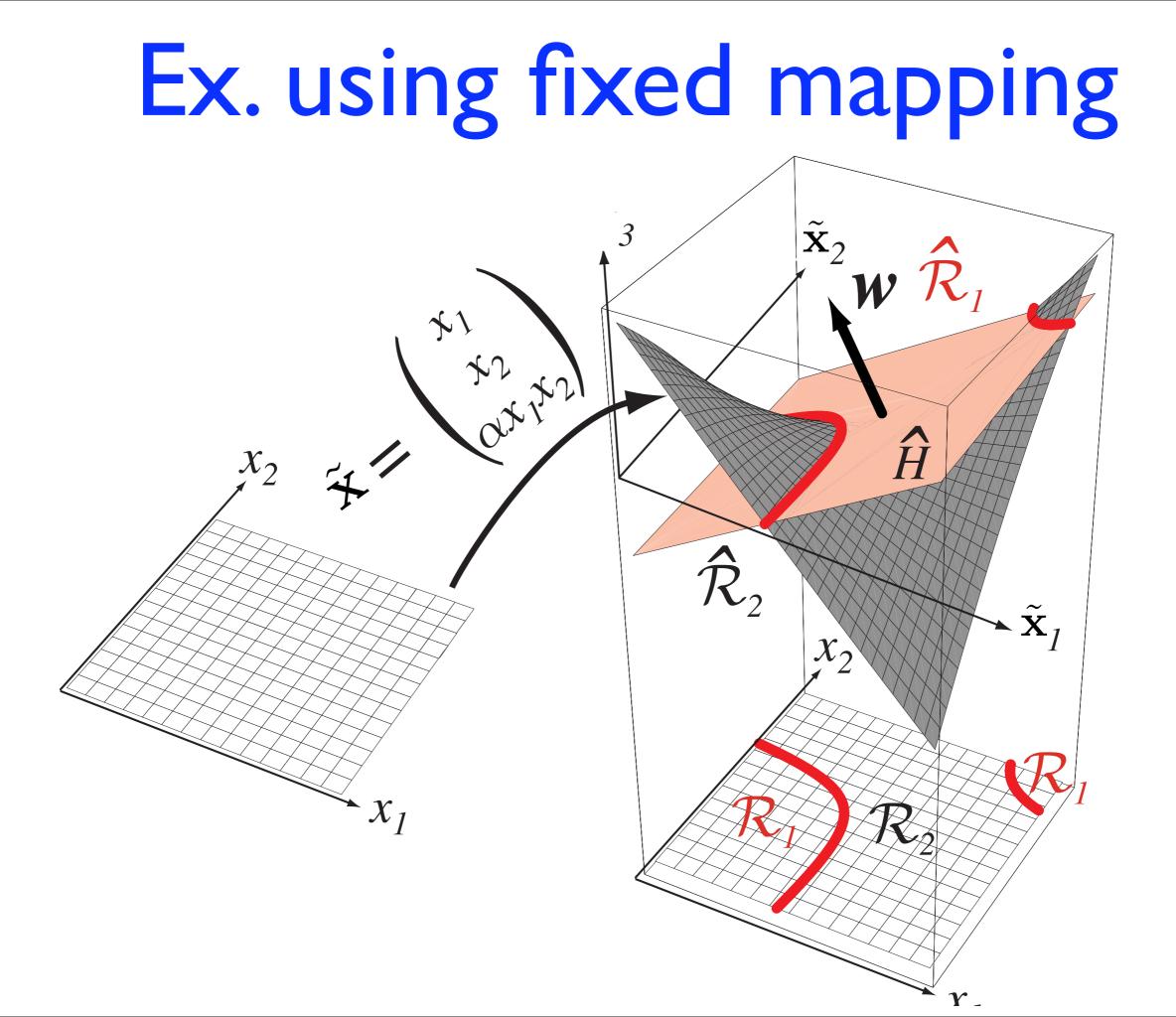


How to obtain non-linear decision boundaries ?

An old technique...

• map x non-linearly to feature space:  $\tilde{\mathbf{x}} = \phi(\mathbf{x})$ 

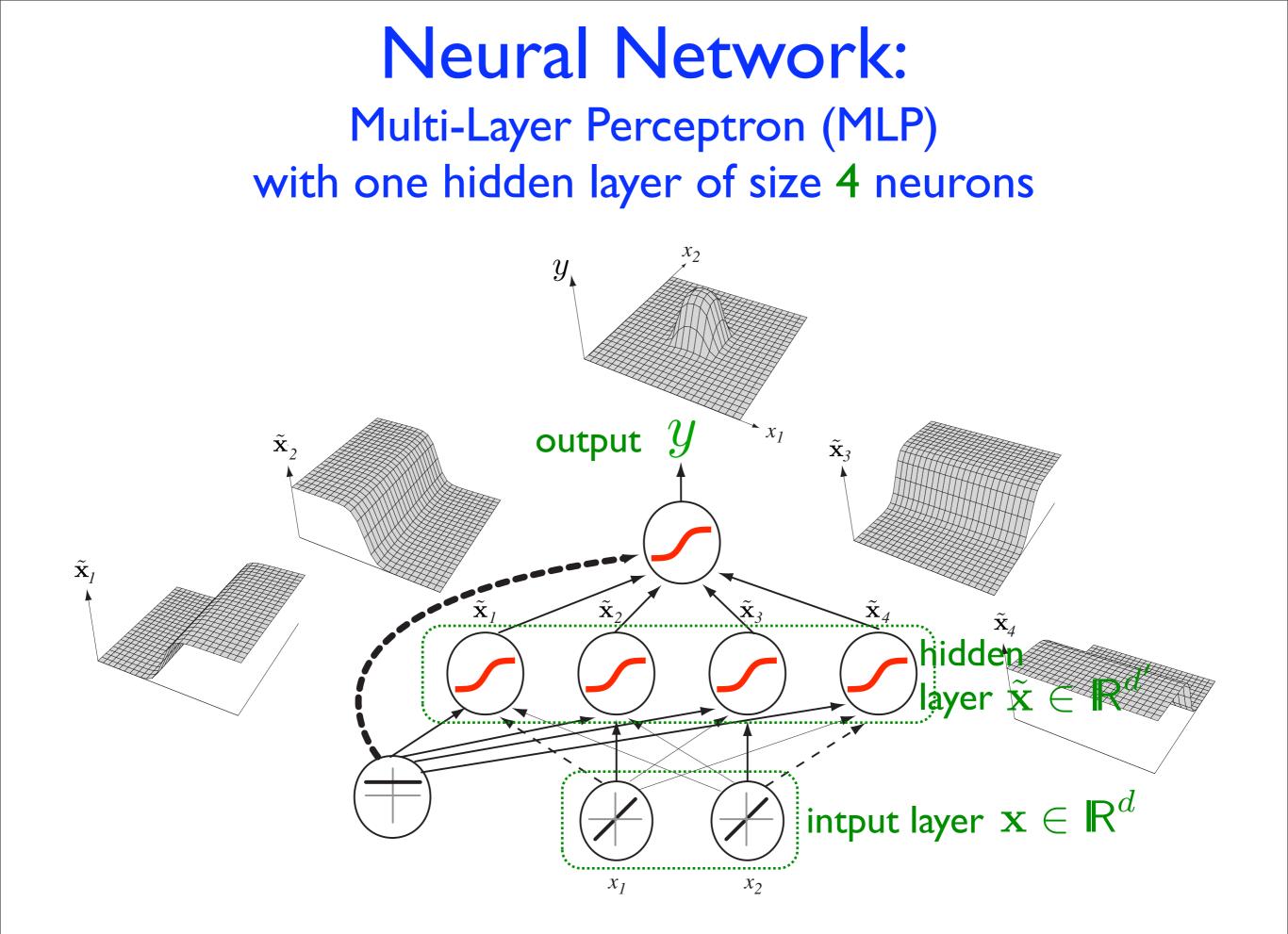
- find separating hyperplane in new space
- hyperplane in new space corresponds to non-linear decision surface in initial x space.



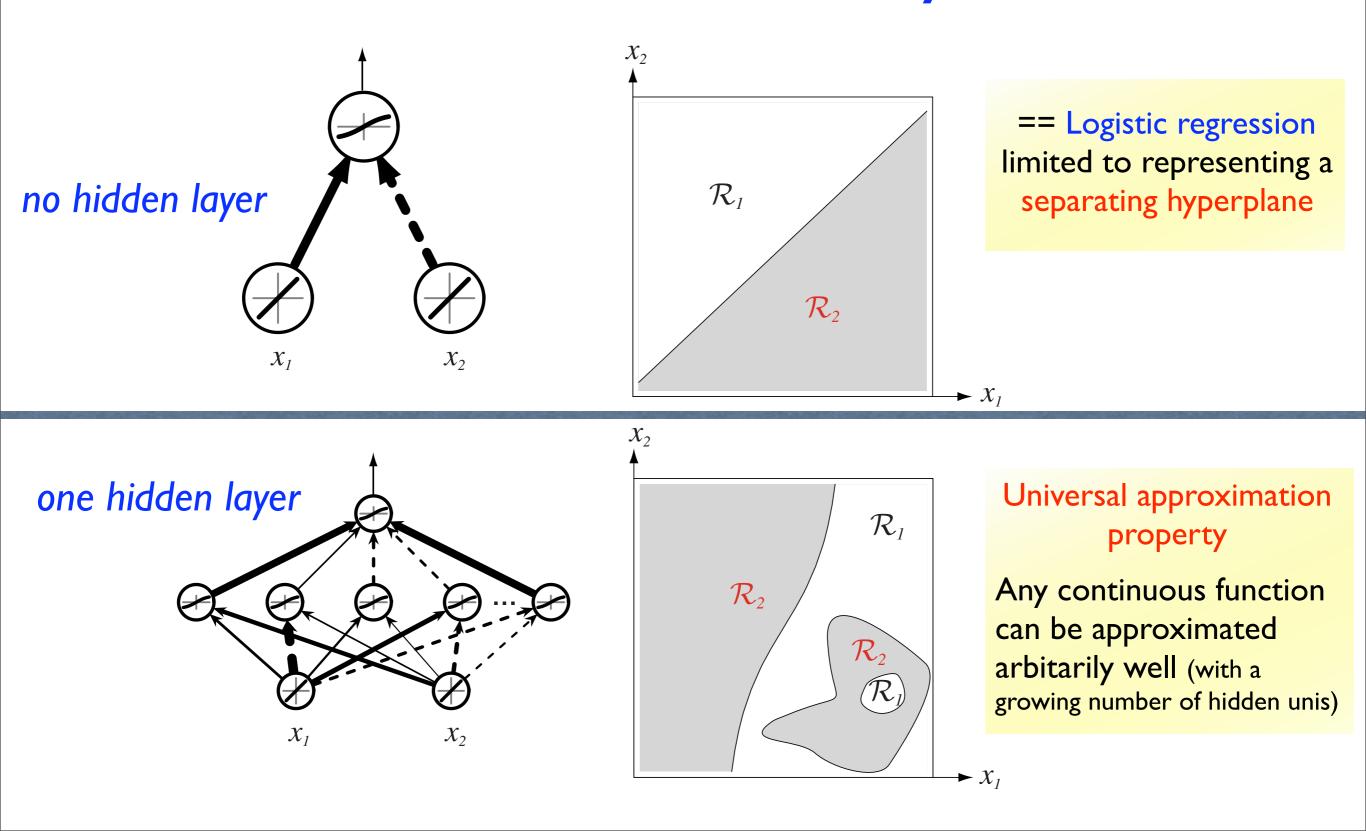
# How to obtain non-linear decision boundaries...

Three ways to map x to  $\tilde{\mathbf{x}} = \phi(\mathbf{x})$ 

- Use an explicit fixed mapping
   previous example
- Use an implicit fixed mapping
   Kernel Methods (SVMs, Kernel Logistic Regression ...)
- Learn a parameterized mapping:
   Multilayer feed-forward Neural Networks such as Multilayer Perceptrons (MLP)



# Expressive power of Neural Networks with one hidden layer



### Neural Network (MLP) with one hidden layer of size d' neurons

Functional form (parametric):

$$y = f_{\theta}(\mathbf{x}) = \text{sigmoid} \left( \langle \mathbf{w}, \tilde{\mathbf{x}} \rangle + b \right)$$
  

$$\tilde{\mathbf{x}} = \text{sigmoid}(\mathbf{W}^{\text{hidden}}\mathbf{x} + \mathbf{b}^{\text{hidden}})$$
  
Parameters:  

$$d' \times d \qquad d' \times 1$$
  

$$\theta = \{\mathbf{W}^{\text{hidden}}, \mathbf{b}^{\text{hidden}}, \mathbf{w}, b\}$$

Optimizing parameters on training set (training the network):

$$\theta^{\star} = \arg\min_{\theta} \hat{R}_{\lambda}(f_{\theta}, D_{n}) \\ \left(\sum_{i=1}^{n} L(f_{\theta}(\mathbf{x}^{(i)}), t^{(i)})\right) + \lambda \Omega(\theta) \\ \underset{\text{empirical risk}}{\text{regularization term}} (\text{weight decay})$$

## Training Neural Networks

We need to optimize the network's parameters:

$$\theta^{\star} = \arg \min_{\theta} \hat{R}_{\lambda}(f_{\theta}, D_n)$$

- Initialize parameters at random
- Perform gradient descent

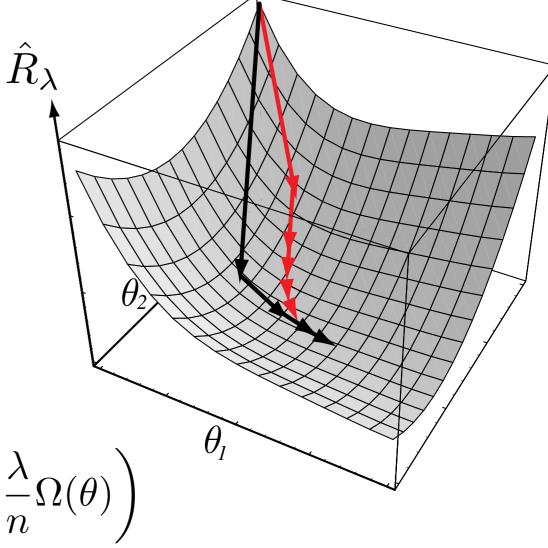
Either batch gradient descent: REPEAT:  $\theta \leftarrow \theta - \eta \frac{\partial \hat{R}_{\lambda}}{\partial \theta}$ 

Or stochastic gradient descent: REPEAT:

Pick i in 1...n

$$\theta \leftarrow \theta - \eta \frac{\partial}{\partial \theta} \left( L(f_{\theta}(\mathbf{x}^{(i)}), t^{(i)}) + \frac{\lambda}{n} \Omega(\theta) \right)$$

Or other gradient descent technique (conjugate gradient, Newton, steps natural gradient, ...)



# Hyper-parameters controlling capacity

**\*** Network has a set of *parameters*:  $\theta$ 

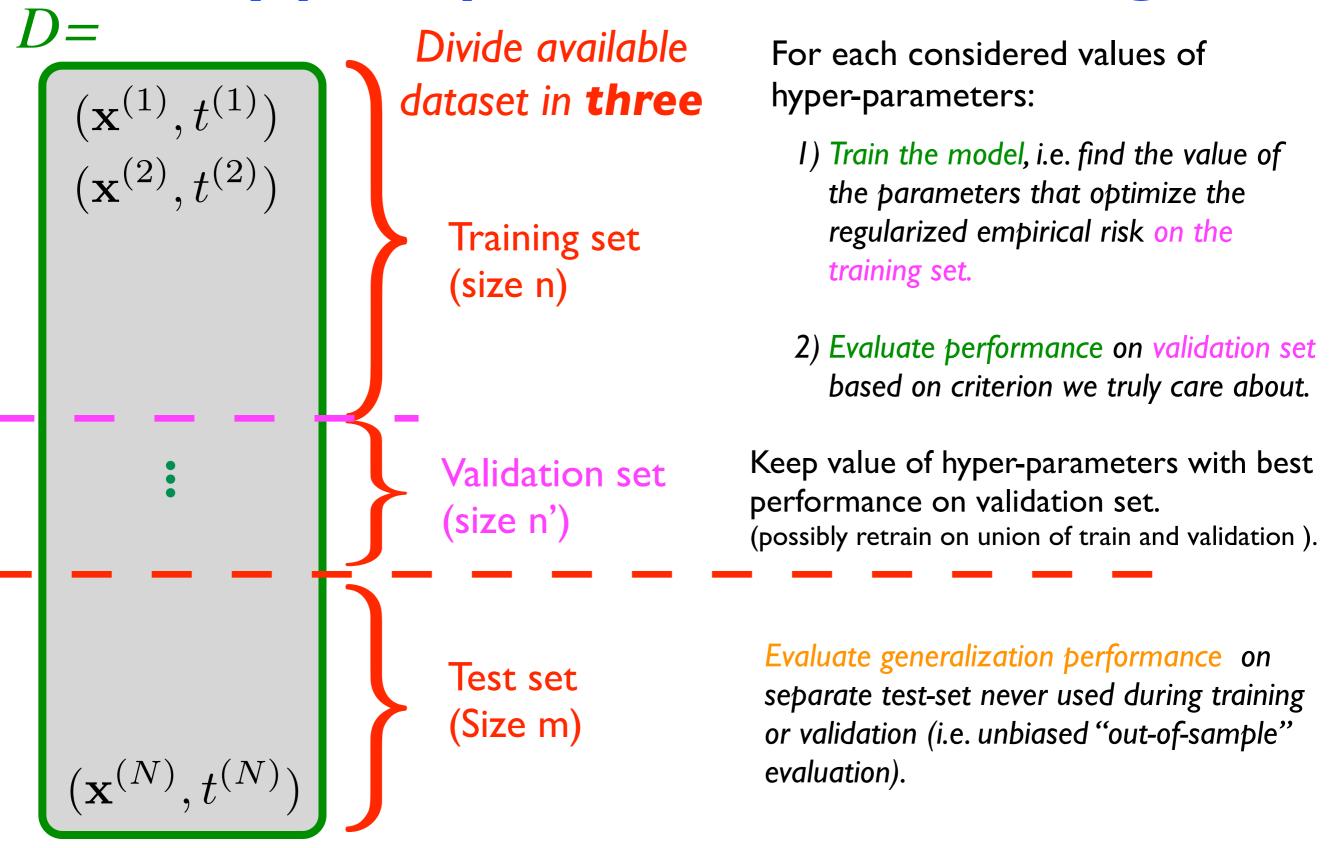
optimized on the training set using gradient descent.

\* There are also hyper-parameters that control model "capacity"

- number of hidden units d'
- regularization control  $\lambda$  (weight decay)
- early stopping of the optimization

tuned by a model selection procedure, **not** on training set.

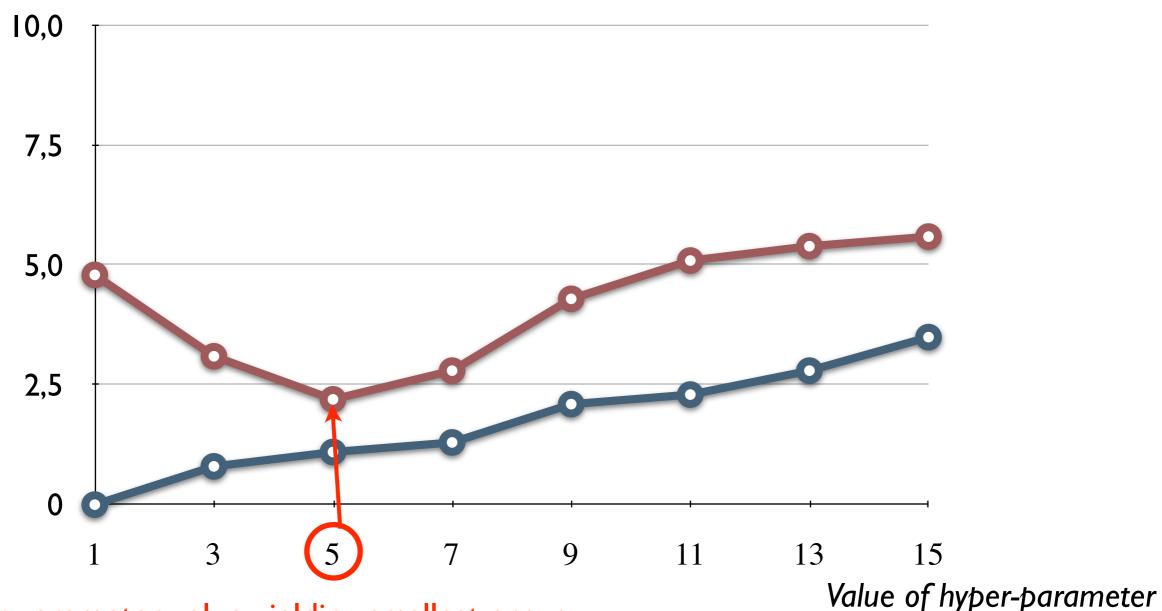
# Hyper-parameter tuning



If too few examples, use k-fold cross-validation or leave-one-out ("jack-knife")

# Hyper-parameter tuning

- performance (error) on training set
- performance (error) on validation set



hyper-parameter value yielding smallest error on validation set is 5 (whereas it's 1 on the training set)

# Summary

- Feed-forward Neural Networks (such as Multilayer Perceptrons MLPs) are parameterized non-linear functions or "Generalized non-linear models"...
- ...trained using gradient descent techniques
- Architectural details and capacity-control hyperparameters must be tuned with proper model selection procedure.
- Data must be preprocessed into suitable format standardization for continuous variable: use  $\frac{x-\mu}{\sigma}$  one-hot encoding for categorical variables ex: [0,0,1,0]

Note: there are many other types of Neural Nets...

### Neural Networks



# Why they matter for data mining

advantages of Neural Networks for data-mining.
 motivating research on learning deep networks.

# Advantages of Neural Networks

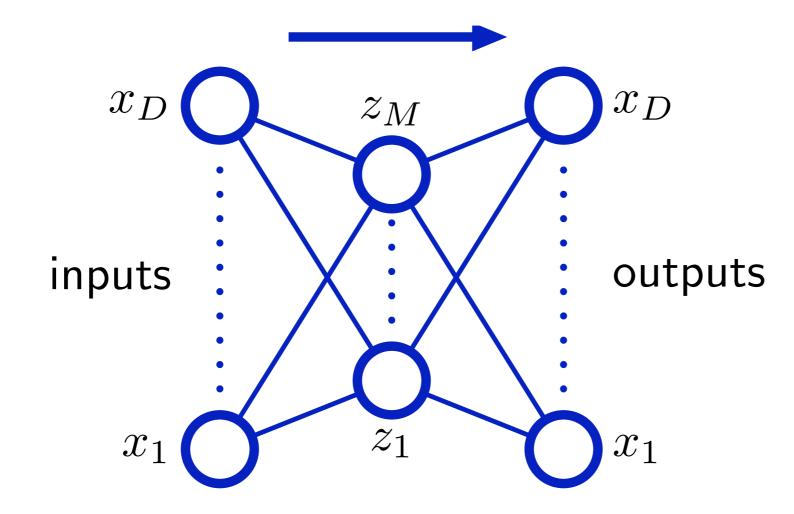
\*The power of learnt non-linearity: automatically extracting the necessary features

**\*Flexibility:** they can be used for

- binary classification
- multiclass classification
- regression
- conditional density modeling (NNet trained to output parameters of distribution of t as a function of x)
- dimensionality reduction
- ... very adaptable framework (some would say too much...)

# Ex: using a Neural Net for dimensionality reduciton

The classical *auto-encoder* framework learning a lower-dimensional representation



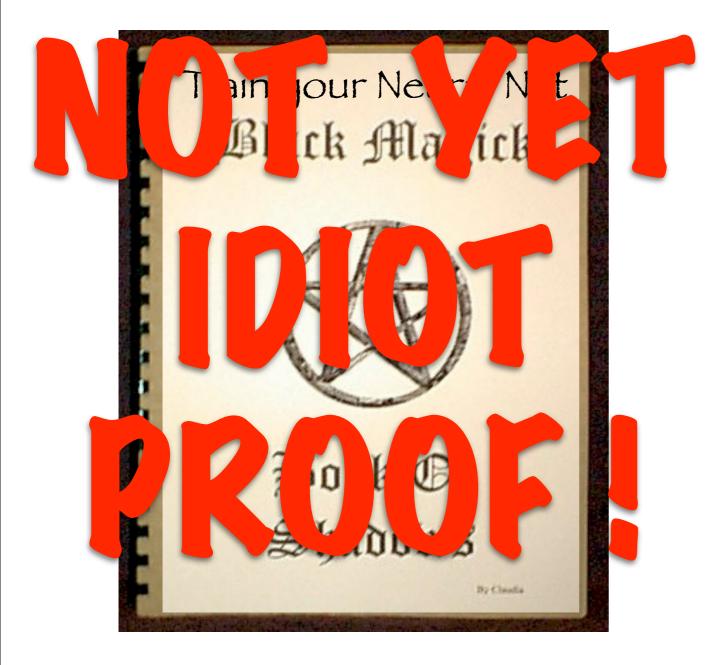
Advantages of Neural Networks (continued)

\*Neural Networks scale well

- Data-mining often deals with huge databases
- Stochastic gradient descent can handle these
- Many more modern machine-learning techniques have big scaling issues (e.g. SVMs and other Kernel methods)

# Why then have they gone out of fashion in machine learning ?

• Tricky to train (many hyperparameters to tune)

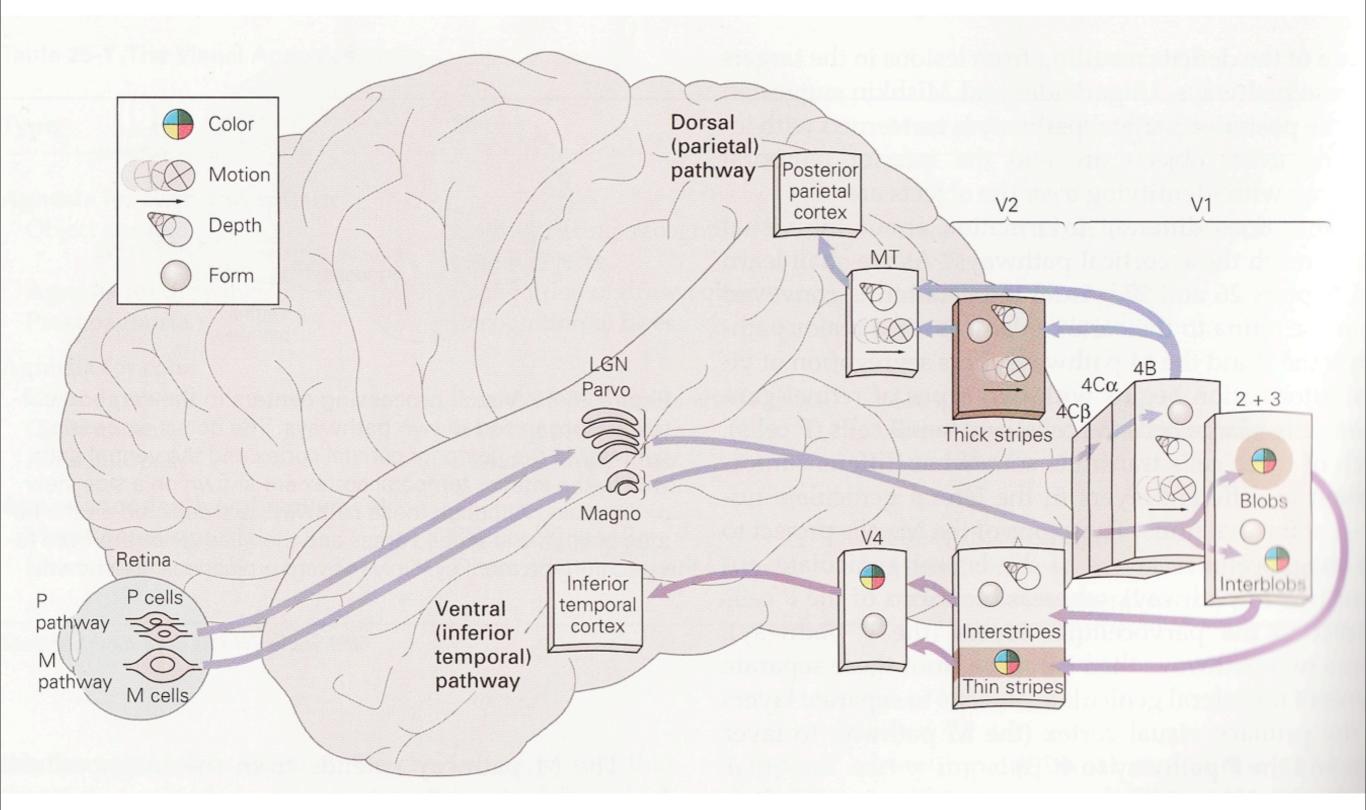


 Non-convex optimization
 local minima: solution depends on where you start...



Convex problems are mathematically nice and easier, but real-world hard problems may require non-convex models.

# Example of a deep architecture made of multiple layers, solving complex problems...



# The promises of learning deep architectures

- Representational power of functional composition.
- Shallow architectures

   (NNets with one hidden layer, SVMs, boosting, ...)
   can be universal approximators...
- But may require exponentially more nodes than corresponding deep architectures (see Bengio 2007).
- statistically more efficient to learn small deep architectures (fewer parameters) than fat shallow architectures.

## The notion of Level of Representation

very high level representation:

